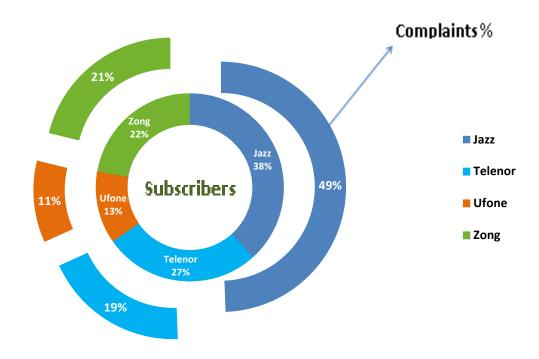
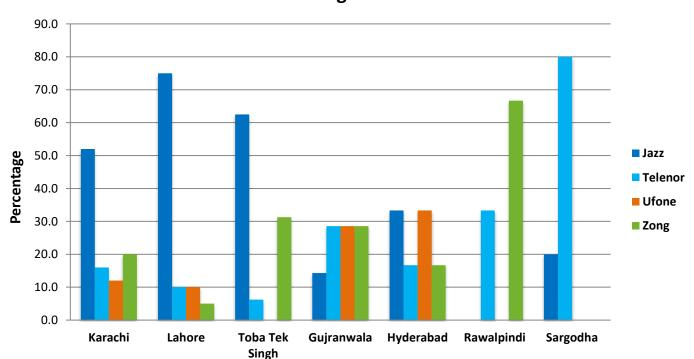
# Operator-wise and City-wise Percentage of Quality of Service Complaints during November 2021

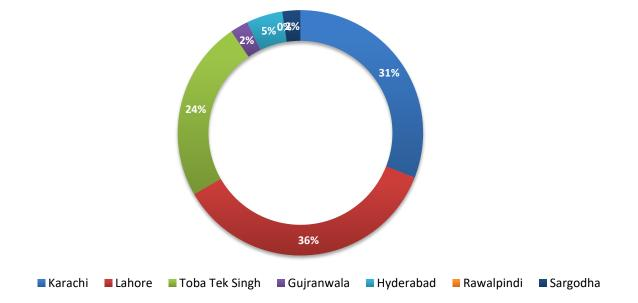
#### Operator-wise Percentage from Total Subscriber of Quality of Service Complaints During November 2021



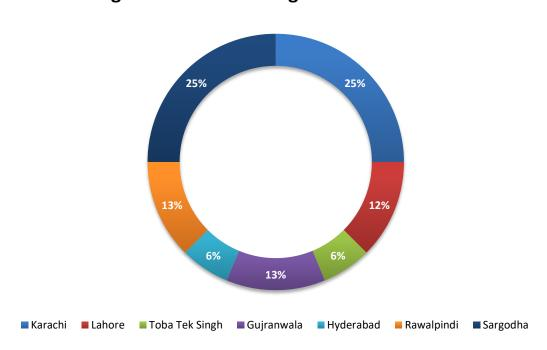
### City-wise Percentage of Quality of Service Complaints against CMOs During November 2021



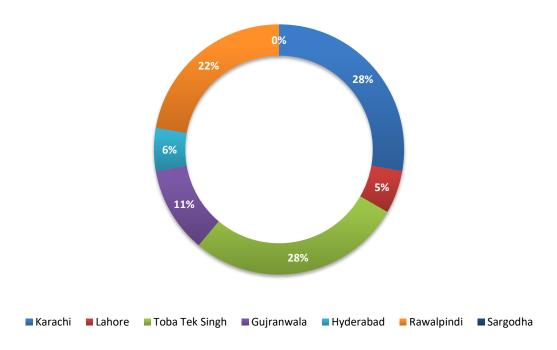
### City-wise Percentage of Quality of Service Complaints against Jazz During November 2021



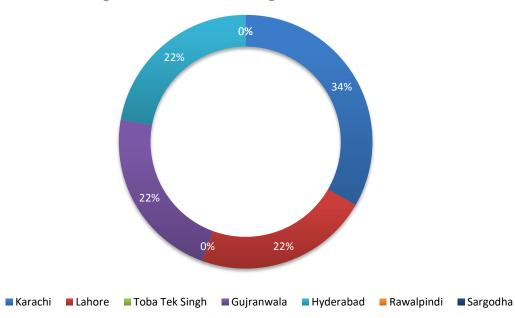
### City-wise Percentage of Quality of Service Complaints against Telenor During November 2021



### City-wise Percentage of Quality of Service Complaints against Zong During November 2021

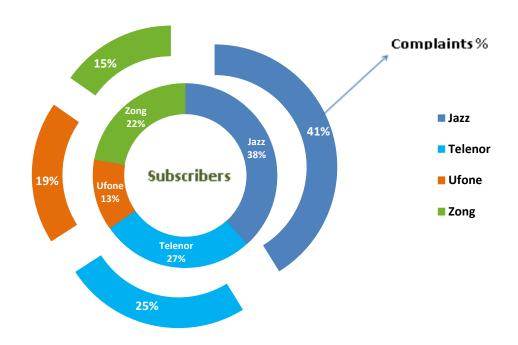


## City-wise Percentage of Quality of Service Complaints against Ufone During November 2021

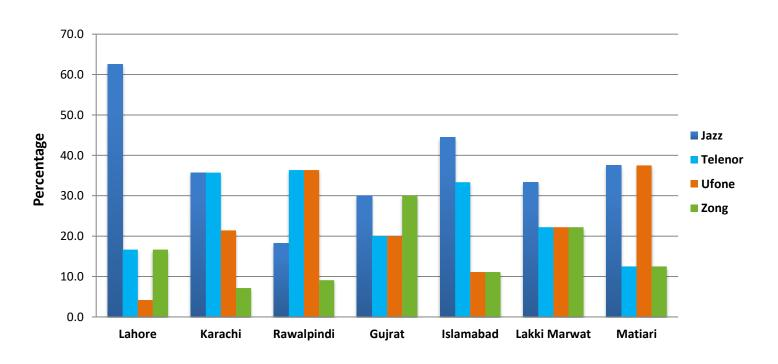


### Operator-wise and City-wise Percentage of Non Provision of Service in an Area / Coverage Issues during November 2021

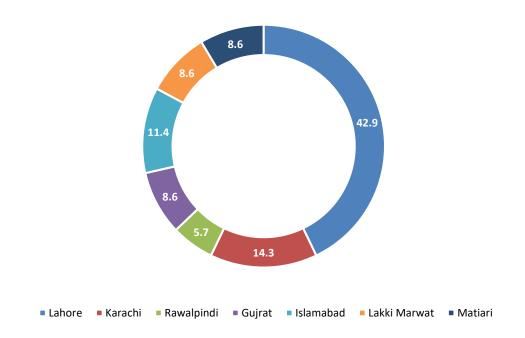
Operator-wise Percentage from Total Received Complaints and Subscribers of Non Provision of Service in an Area / Coverage Issues Complaints during November 2021



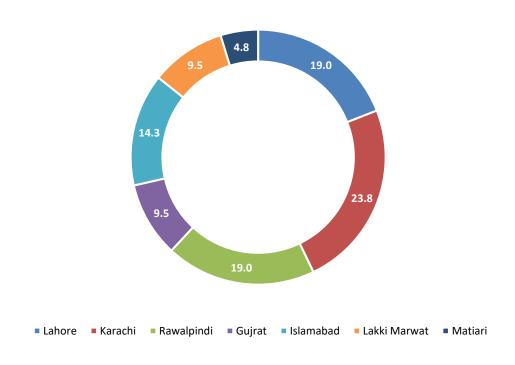
City-wise Percentage of Non Provision of Service in an Area / Coverage Issues Complaints against CMOs during November 2021



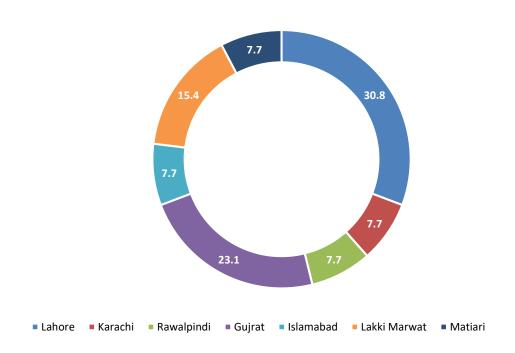
#### City-wise Percentage of of Non Provision of Service in an Area / Coverage IssuesComplaints against Jazz During November 2021



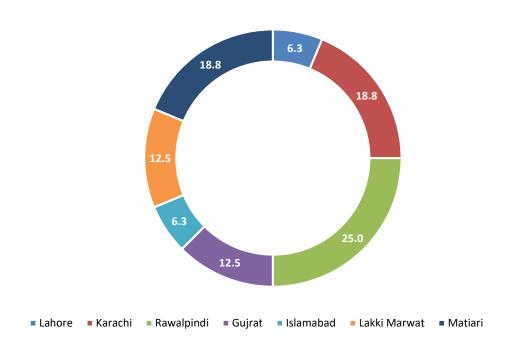
#### City-wise Percentage of of Non Provision of Service in an Area / Coverage IssuesComplaints against Telenor During November 2021



#### City-wise Percentage of of Non Provision of Service in an Area / Coverage IssuesComplaints against Zong During October 2021

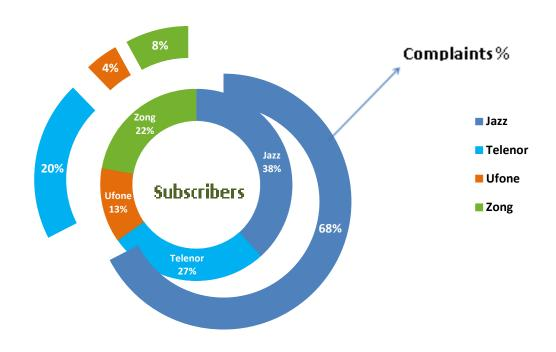


#### City-wise Percentage of of Non Provision of Service in an Area / Coverage IssuesComplaints against Ufone During October 2021

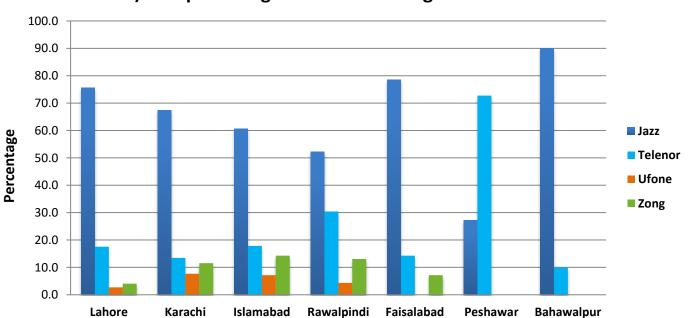


## Operator-wise and City-wise Percentage of Billing Related (Overcharging/Tariff/etc.) Complaints during November 2021

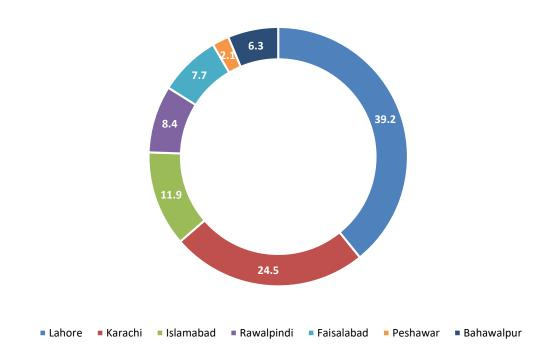
### Operator-wise Percentage from Total Subscriber of Billing Related Complaints During November 2021



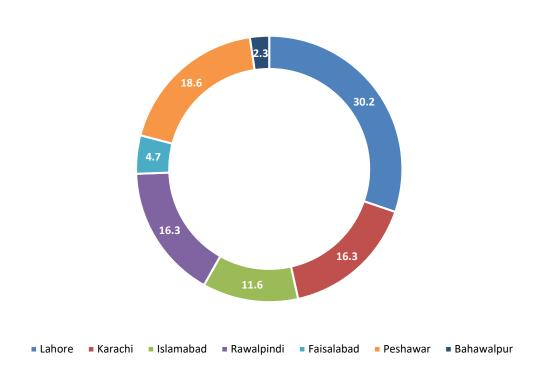
### City-wise Percentage of Billing Related (Overcharging/ Tariff/ etc.) Complaints against CMOs during November 2021



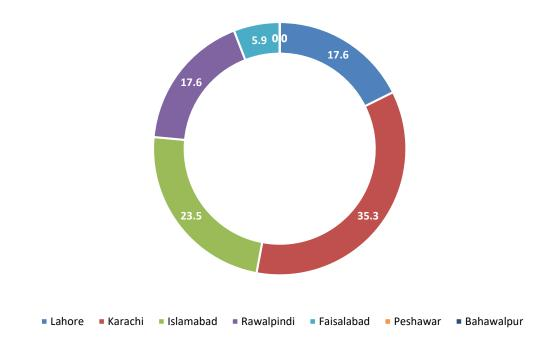
#### City-wise Percentage of of Billing Related Complaints against Jazz During November 2021



#### City-wise Percentage of of Billing Related Complaints against Telenor During November 2021



#### City-wise Percentage of of Billing Related Complaints against Zong During November 2021



#### City-wise Percentage of of Billing Related Complaints against Ufone During November 2021

