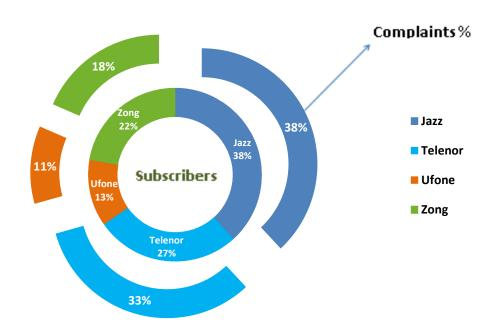
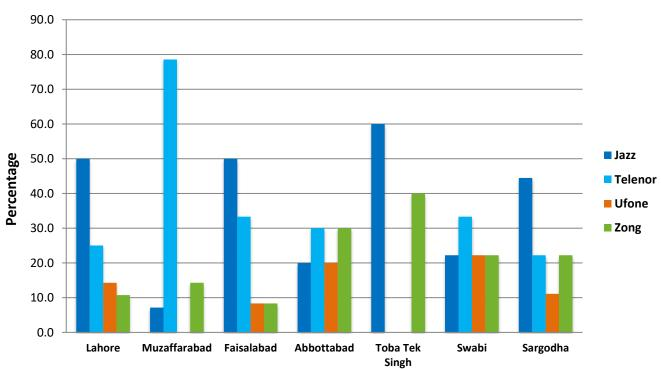
Operator-wise and City-wise Percentage of Quality of Service Complaints during July 2021

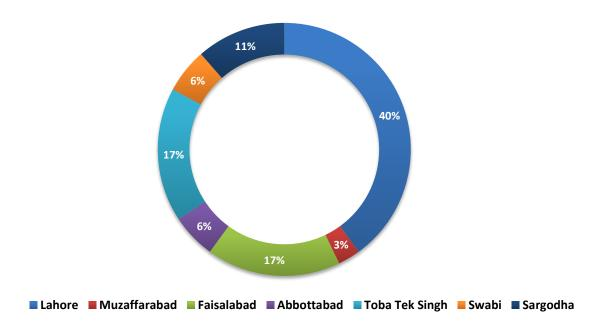
Operator-wise Percentage from Total Subscriber of Quality of Service Complaints During July 2021



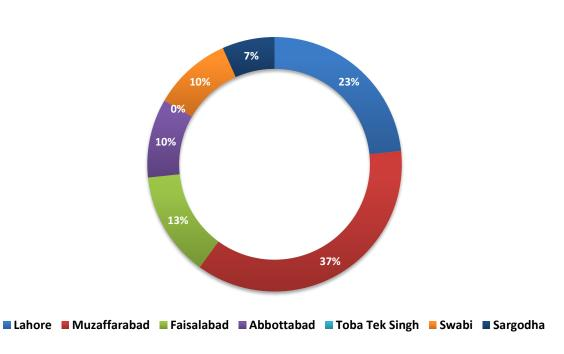
City-wise Percentage of Quality of Service Complaints against CMOs During July 2021



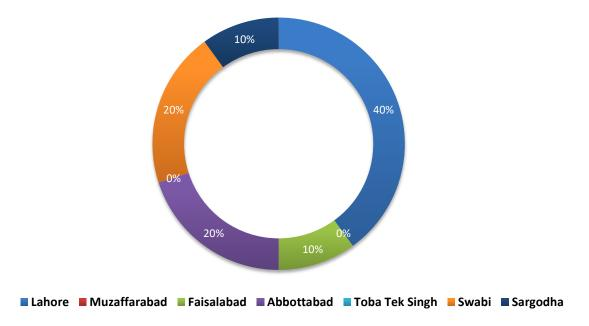
City-wise Percentage of Quality of Service Complaints against Jazz During July 2021



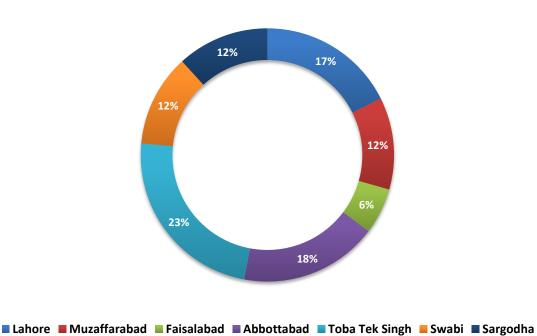
City-wise Percentage of Quality of Service Complaints against Telenor During July 2021



City-wise Percentage of Quality of Service Complaints against Ufone During July 2021

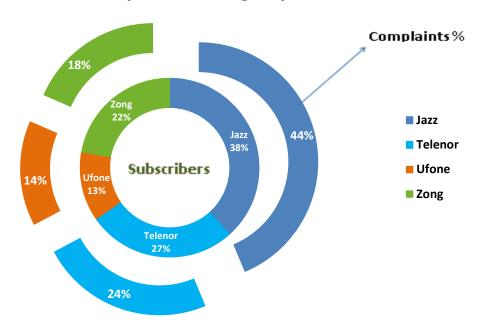


City-wise Percentage of Quality of Service Complaints against Zong During July 2021

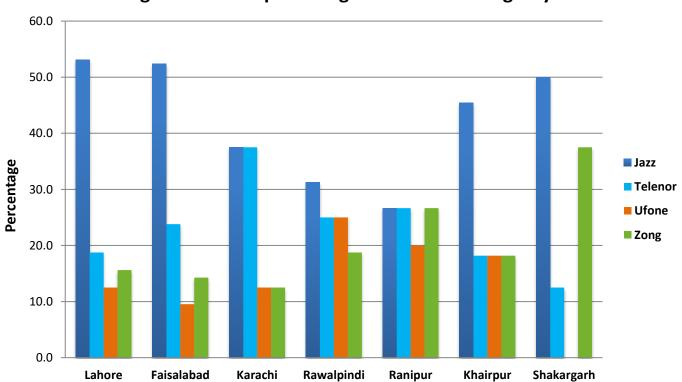


Operator-wise and City-wise Percentage of Non Provision of Service in an Area / Coverage Issues during July 2021

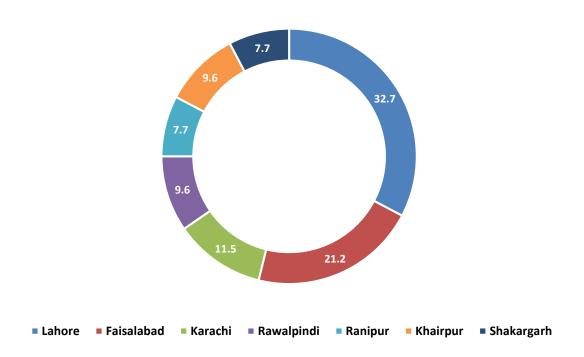
Operator-wise Percentage from Total Received Complaints and Subscribers of Non Provision of Service in an Area / Coverage Issues Complaints During July 2021



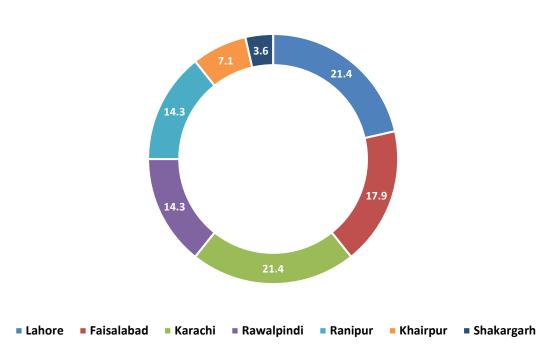
City-wise Percentage of Non Provision of Service in an Area / Coverage Issues Complaints against CMOs During July 2021



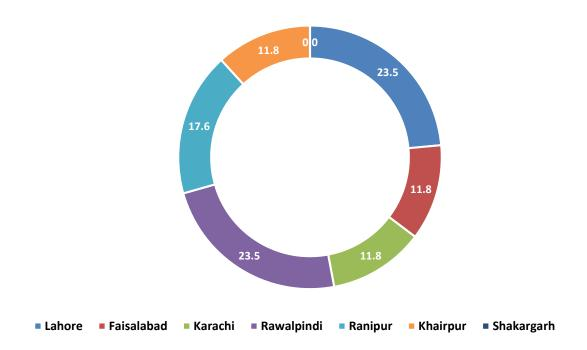
City-wise Percentage of of Non Provision of Service in an Area / Coverage Issues Complaints against Jazz During July 2021



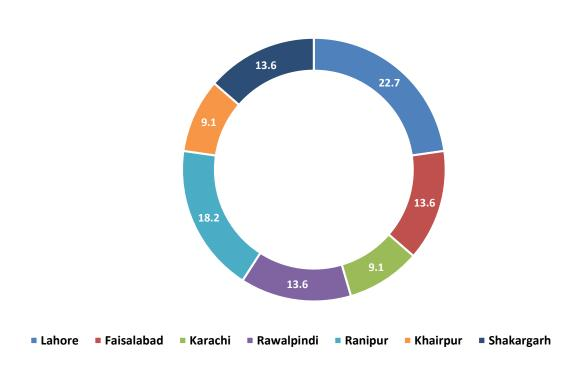
City-wise Percentage of of Non Provision of Service in an Area / Coverage Issues Complaints against Telenor During July 2021



City-wise Percentage of Non Provision of Service in an Area / Coverage Issues Complaints against Ufone During July 2021

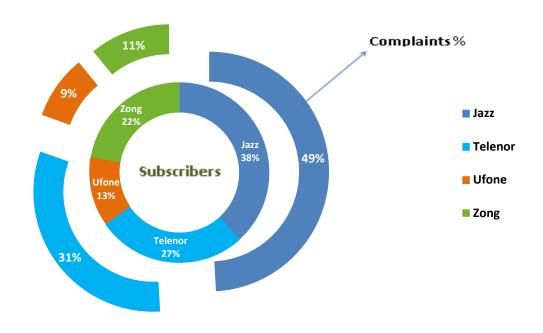


City-wise Percentage of of Non Provision of Service in an Area / Coverage Issues Complaints against Zong During July 2021

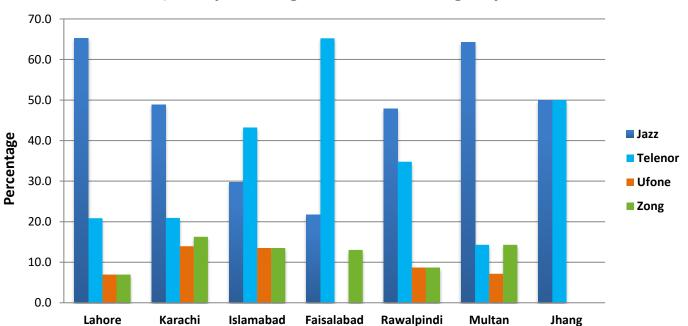


Operator-wise and City-wise Percentage of Billing Related (Overcharging/Tariff/etc.) Complaints during July 2021

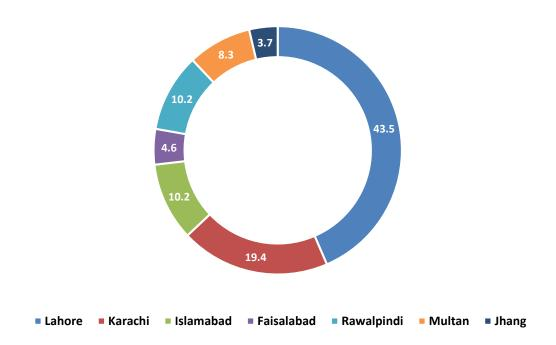
Operator-wise Percentage from Total Subscriber of Billing Related Complaints During July 2021



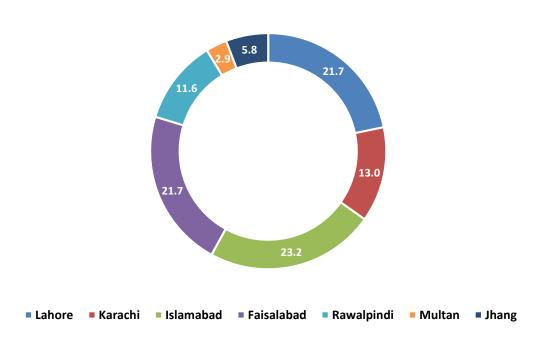
City-wise Percentage of Billing Related (Overcharging/ Tariff/ etc.) Complaints against CMOs During July 2021



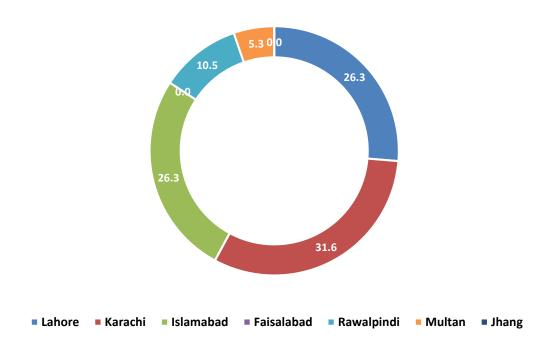
City-wise Percentage of of Billing Related Complaints against Jazz During July 2021



City-wise Percentage of of Billing Related Complaints against Telenor During July 2021



City-wise Percentage of of Billing Related Complaints against Ufone During July 2021



City-wise Percentage of of Billing Related Complaints against Zong During July 2021

