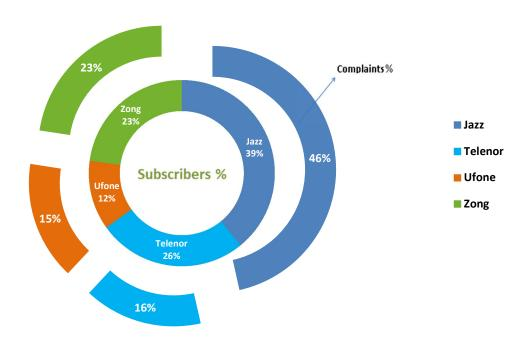
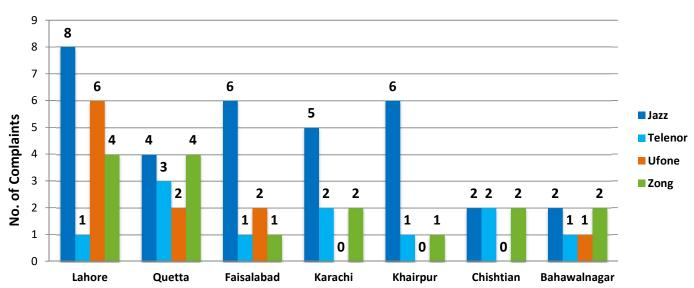
Operator-wise and City-wise Percentage of Quality of Service Complaints during October 2023

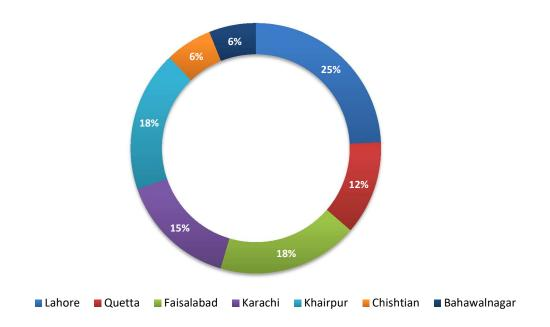
Operator-wise Percentage from Total Subscriber of Quality of Service Complaints During October 2023



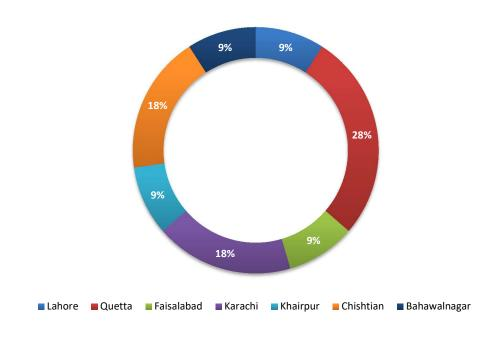
City-wise Complaints of Quality of Service Complaints against CMOs During October 2023



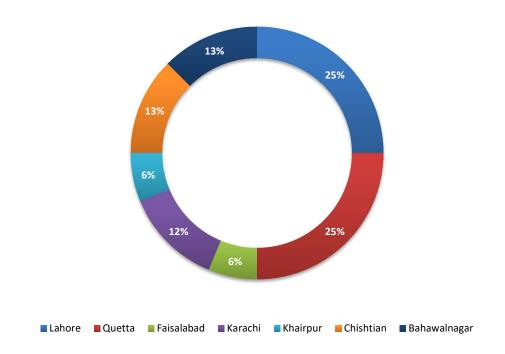
City-wise Percentage of Quality of Service Complaints against Jazz During October 2023



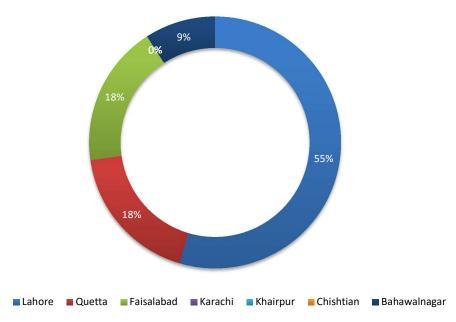
City-wise Percentage of Quality of Service Complaints against Telenor During October 2023



City-wise Percentage of Quality of Service Complaints against Zong During October 2023

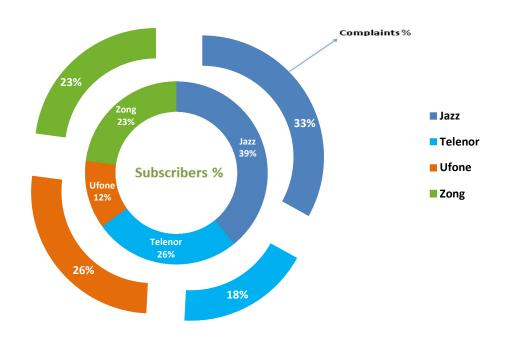


City-wise Percentage of Quality of Service Complaints against Ufone During October 2023

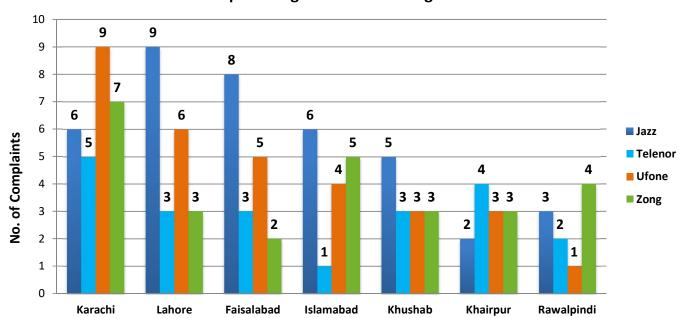


Operator-wise and City-wise Percentage of Non Provision of Service in an Area / Coverage Issues during October 2023

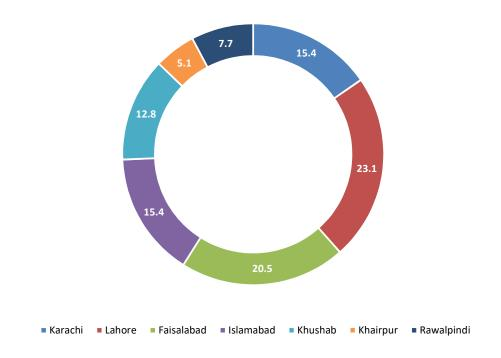
Operator-wise Percentage from Total Received Complaints and Subscribers of Non Provision of Service in an Area / Coverage Issues Complaints during October 2023



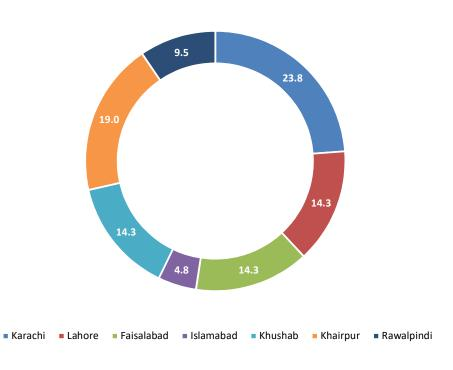
City-wise Complaints of Non Provision of Service in an Area / Coverage Issues Complaints against CMOs during October 2023



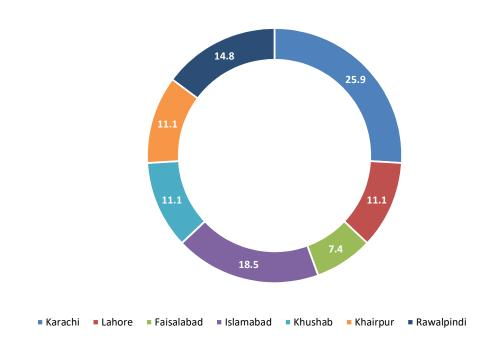
City-wise Percentage of of Non Provision of Service in an Area / Coverage IssuesComplaints against Jazz During October 2023



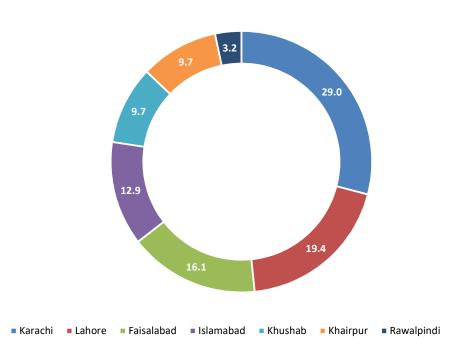
City-wise Percentage of of Non Provision of Service in an Area / Coverage IssuesComplaints against Telenor During October 2023



City-wise Percentage of of Non Provision of Service in an Area / Coverage IssuesComplaints against Zong During October 2023

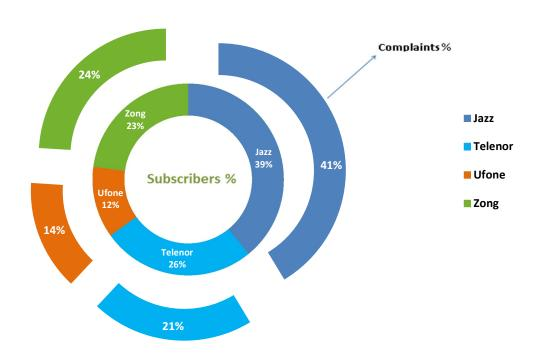


City-wise Percentage of of Non Provision of Service in an Area / Coverage IssuesComplaints against Ufone During October 2023

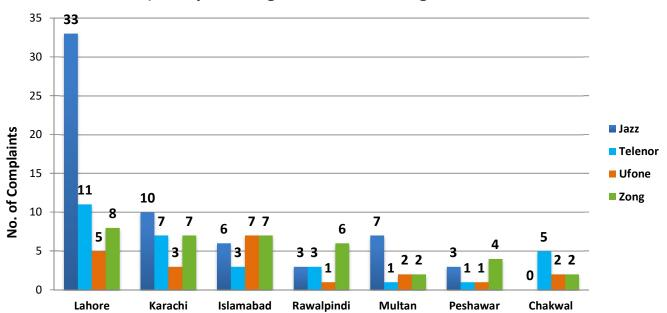


Operator-wise and City-wise Percentage of Billing Related (Overcharging/Tariff/etc.) Complaints during October 2023

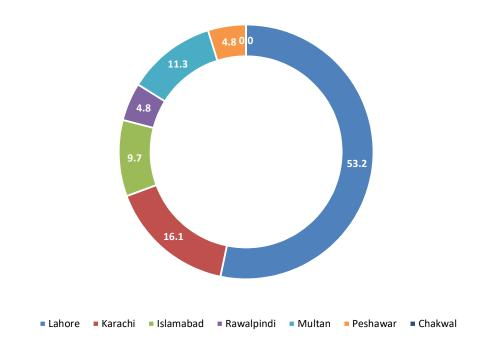
Operator-wise Percentage from Total Subscriber of Billing Related Complaints During October 2023



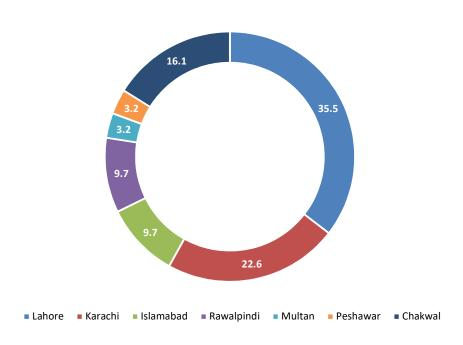
City-wise Complaints of Billing Related (Overcharging/ Tariff/ etc.) Complaints against CMOs during October 2023



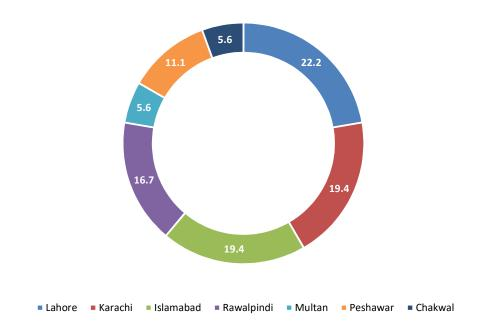
City-wise Percentage of of Billing Related Complaints against Jazz During October 2023



City-wise Percentage of of Billing Related Complaints against Telenor During October 2023



City-wise Percentage of of Billing Related Complaints against Zong During October 2023



City-wise Percentage of of Billing Related Complaints against Ufone During October 2023

