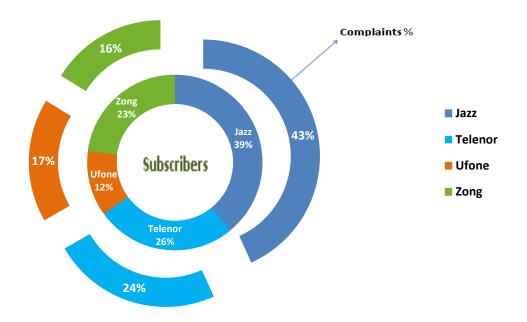
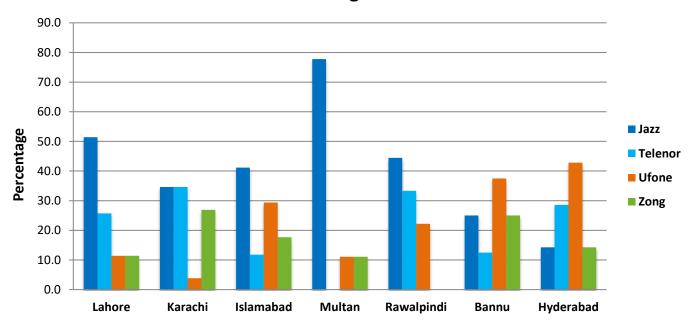
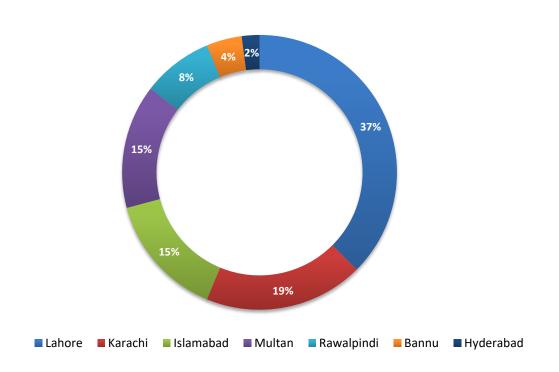
# Operator-wise and City-wise Percentage of Quality of Service Complaints during October 2022

Operator-wise Percentage from Total Subscriber of Quality of Service Complaints During October 2022



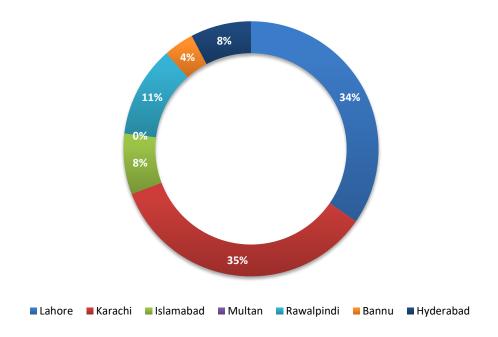
City-wise Percentage of Quality of Service Complaints against CMOs During October 2022

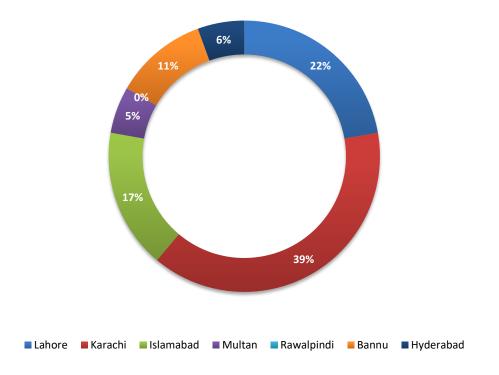




## City-wise Percentage of Quality of Service Complaints against Jazz During October 2022

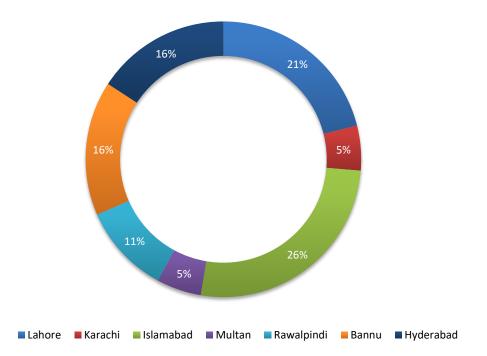
## City-wise Percentage of Quality of Service Complaints against Telenor During October 2022





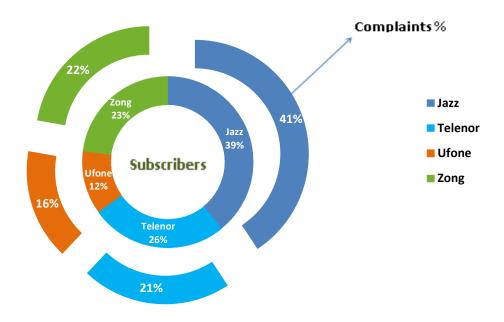
#### City-wise Percentage of Quality of Service Complaints against Zong During October 2022

City-wise Percentage of Quality of Service Complaints against Ufone During October 2022

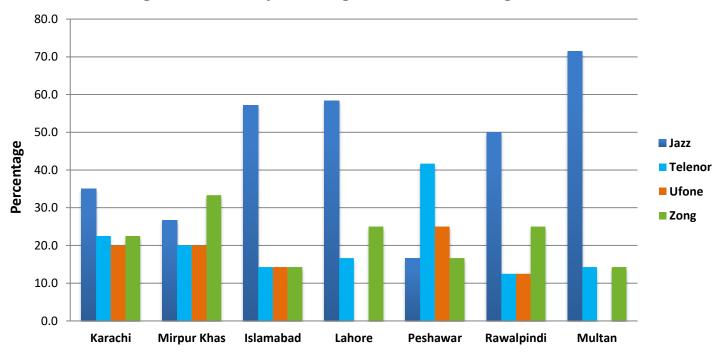


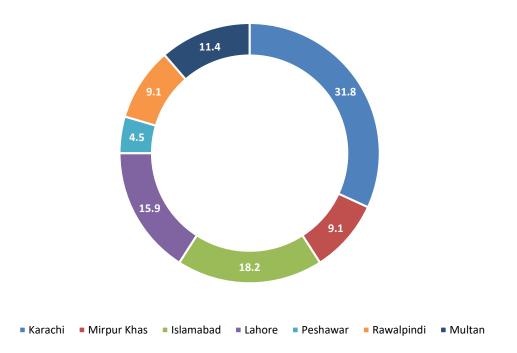
# Operator-wise and City-wise Percentage of Non Provision of Service in an Area / Coverage Issues during October 2022

Operator-wise Percentage from Total Received Complaints and Subscribers of Non Provision of Service in an Area / Coverage Issues Complaints during October 2022



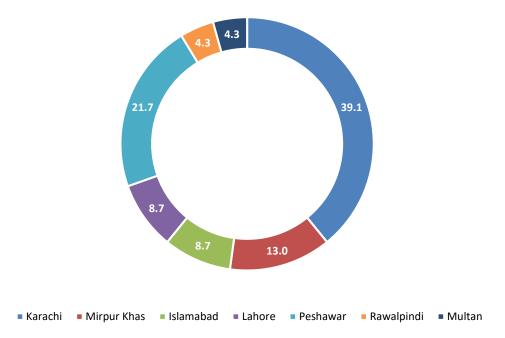
City-wise Percentage of Non Provision of Service in an Area / Coverage Issues Complaints against CMOs during October 2022



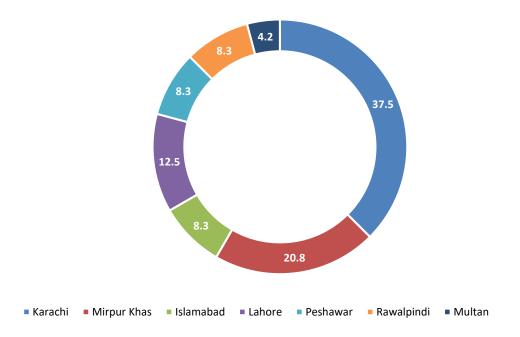


#### City-wise Percentage of of Non Provision of Service in an Area / Coverage IssuesComplaints against Jazz During October 2022

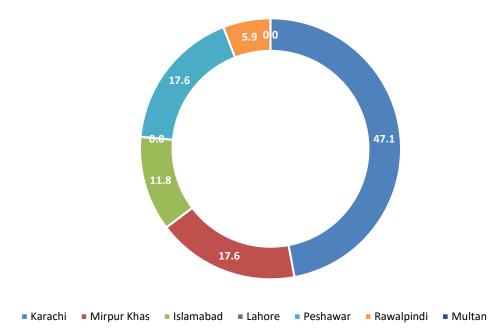
# City-wise Percentage of of Non Provision of Service in an Area / Coverage IssuesComplaints against Telenor During October 2022



City-wise Percentage of of Non Provision of Service in an Area / Coverage IssuesComplaints against Zong During October 2022

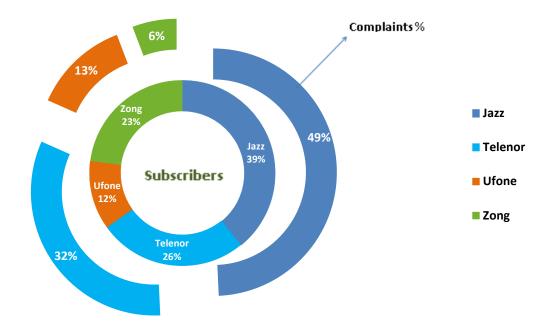


City-wise Percentage of of Non Provision of Service in an Area / Coverage IssuesComplaints against Ufone During October 2022

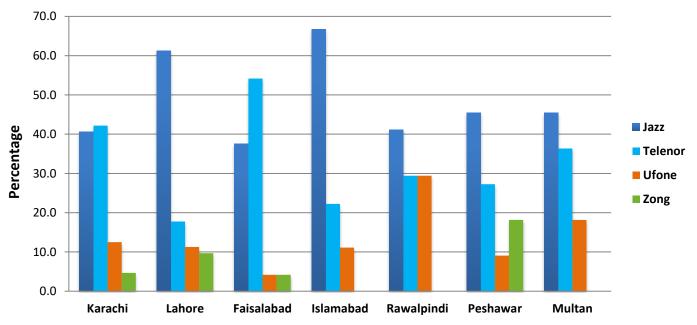


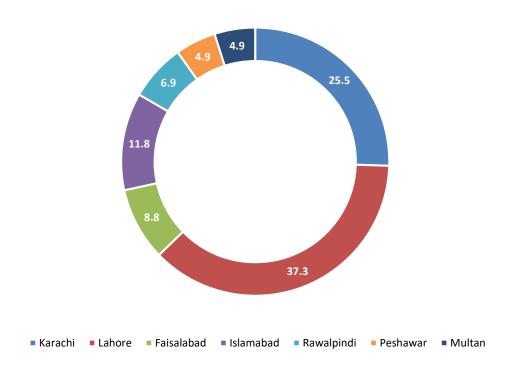
# **Operator-wise and City-wise Percentage of Billing Related** (Overcharging/Tariff/etc.) Complaints during October 2022

Operator-wise Percentage from Total Subscriber of Billing Related Complaints During October 2022



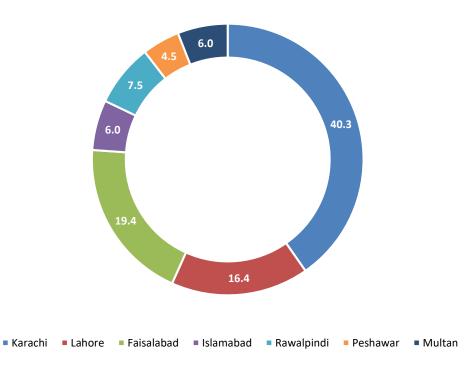
City-wise Percentage of Billing Related (Overcharging/ Tariff/ etc.) Complaints against CMOs during October 2022

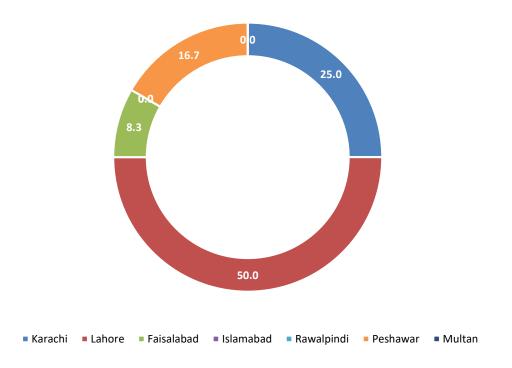




## City-wise Percentage of of Billing Related Complaints against Jazz During October 2022

# City-wise Percentage of of Billing Related Complaints against Telenor During October 2022





## City-wise Percentage of of Billing Related Complaints against Zong During October 2022

# City-wise Percentage of of Billing Related Complaints against Ufone During October 2022

