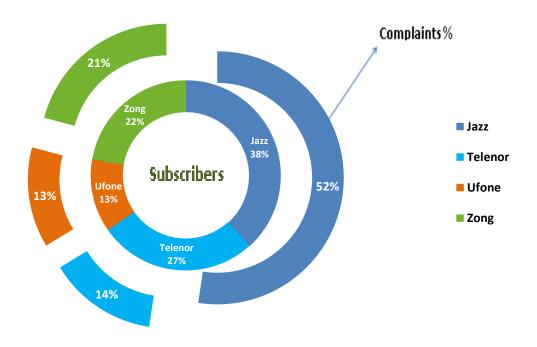
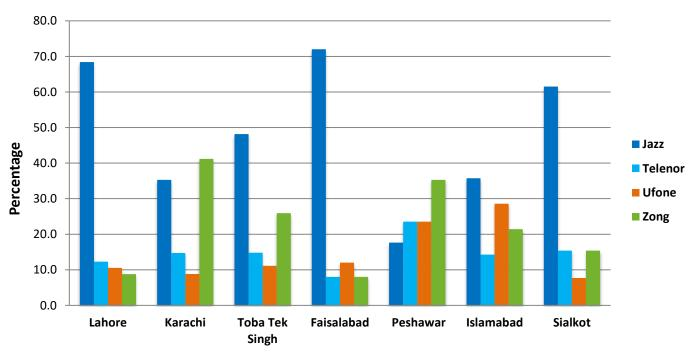
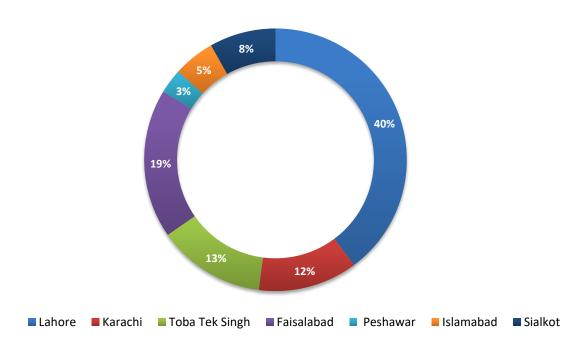
Operator-wise and City-wise Percentage of Quality of Service Complaints during March 2022

Operator-wise Percentage from Total Subscriber of Quality of Service Complaints During March 2022



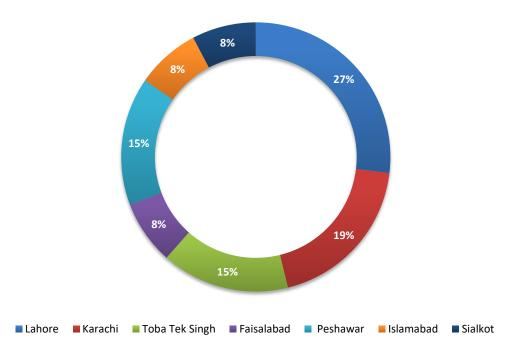
City-wise Percentage of Quality of Service Complaints against CMOs During March 2022

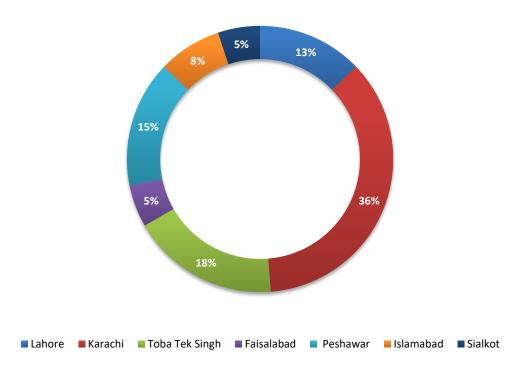




City-wise Percentage of Quality of Service Complaints against Jazz During March 2022

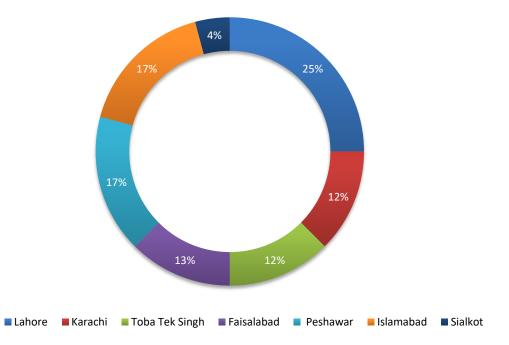
City-wise Percentage of Quality of Service Complaints against Telenor During March 2022





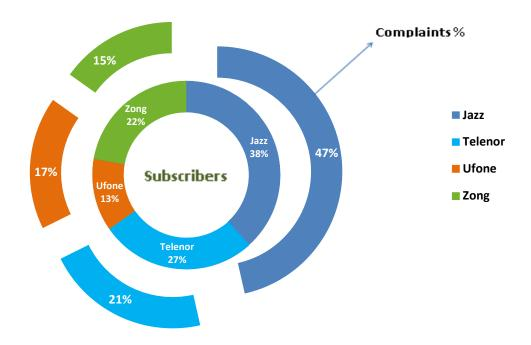
City-wise Percentage of Quality of Service Complaints against Zong During March 2022

City-wise Percentage of Quality of Service Complaints against Ufone During March 2022

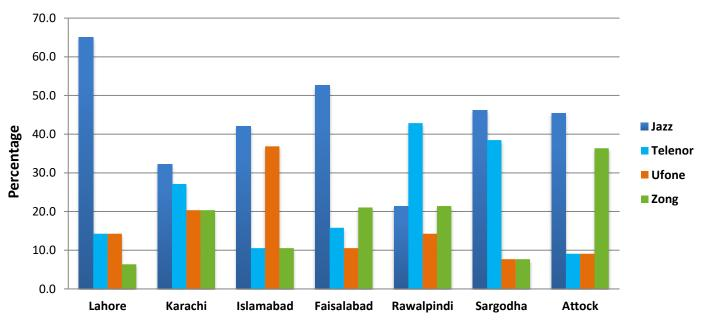


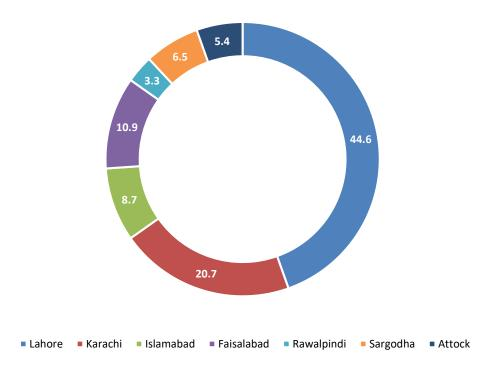
Operator-wise and City-wise Percentage of Non Provision of Service in an Area / Coverage Issues during March 2022

Operator-wise Percentage from Total Received Complaints and Subscribers of Non Provision of Service in an Area / Coverage Issues Complaints during March 2022



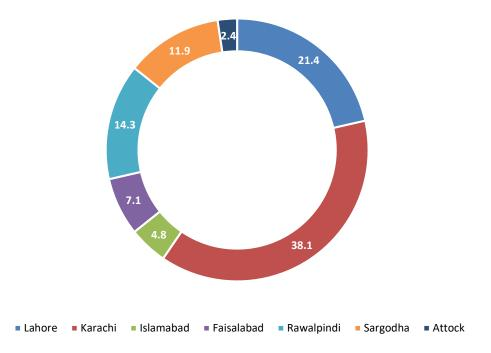
City-wise Percentage of Non Provision of Service in an Area / Coverage Issues Complaints against CMOs during March 2022



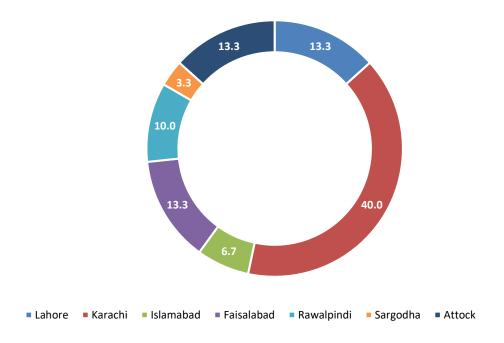


City-wise Percentage of of Non Provision of Service in an Area / Coverage IssuesComplaints against Jazz During March 2022

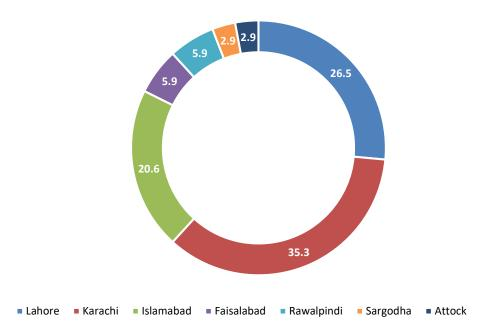
City-wise Percentage of of Non Provision of Service in an Area / Coverage IssuesComplaints against Telenor During March 2022



City-wise Percentage of of Non Provision of Service in an Area / Coverage IssuesComplaints against Zong During March 2022

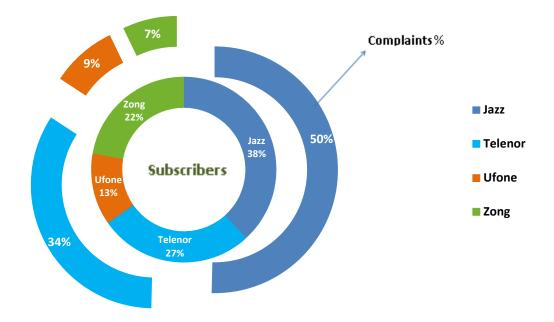


City-wise Percentage of of Non Provision of Service in an Area / Coverage IssuesComplaints against Ufone During March 2022

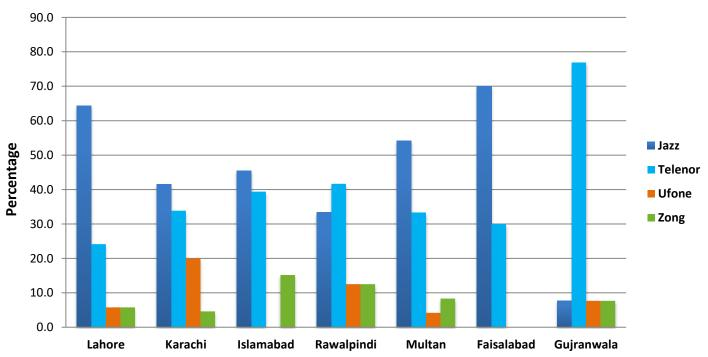


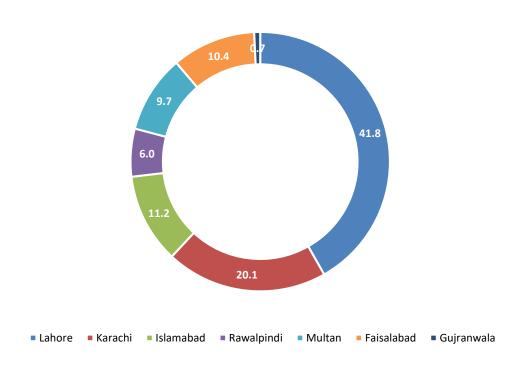
Operator-wise and City-wise Percentage of Billing Related (Overcharging/Tariff/etc.) Complaints during March 2022

Operator-wise Percentage from Total Subscriber of Billing Related Complaints During March 2022



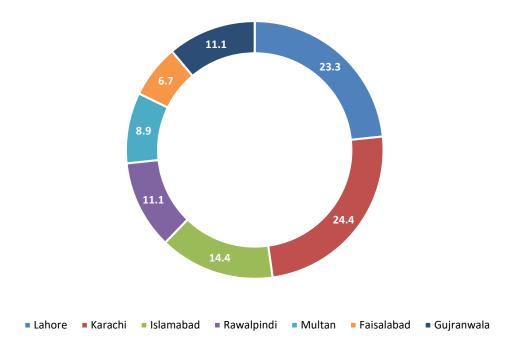
City-wise Percentage of Billing Related (Overcharging/ Tariff/ etc.) Complaints against CMOs during March 2022





City-wise Percentage of of Billing Related Complaints against Jazz During March 2022

City-wise Percentage of of Billing Related Complaints against Telenor During March 2022



City-wise Percentage of of Billing Related Complaints against Zong During March 2022

City-wise Percentage of of Billing Related Complaints against Ufone During March 2022

