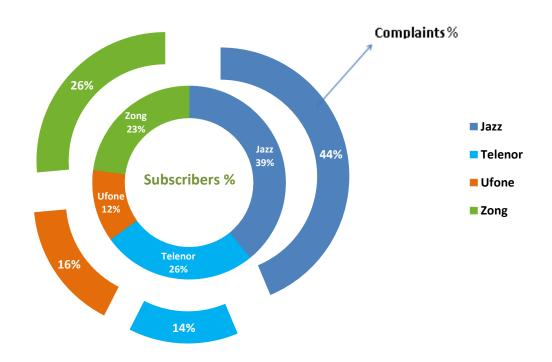
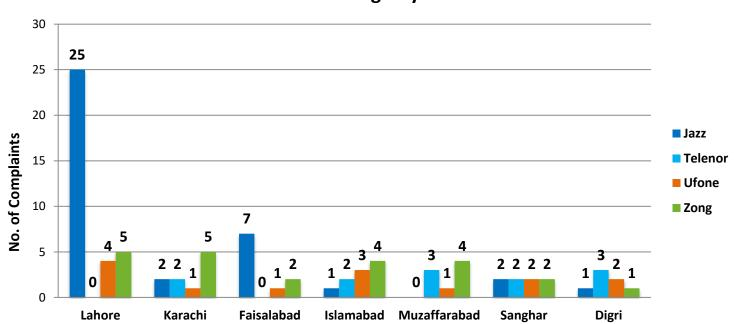
## Operator-wise and City-wise Percentage of Quality of Service Complaints during July 2023

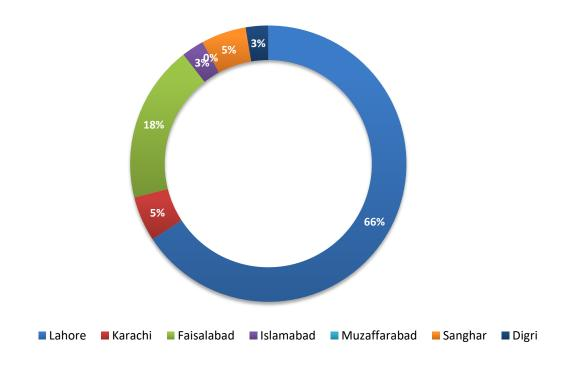
#### Operator-wise Percentage from Total Subscriber of Quality of Service Complaints During July 2023



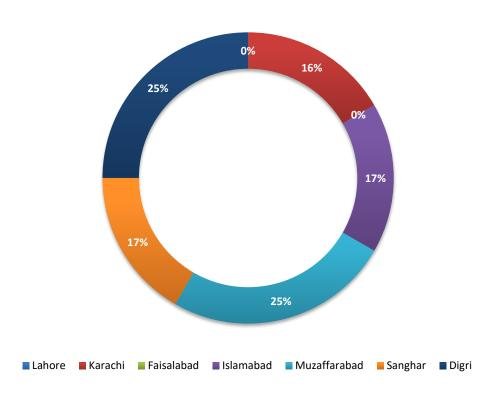
### City-wise Complaints of Quality of Service Complaints against CMOs During July 2023



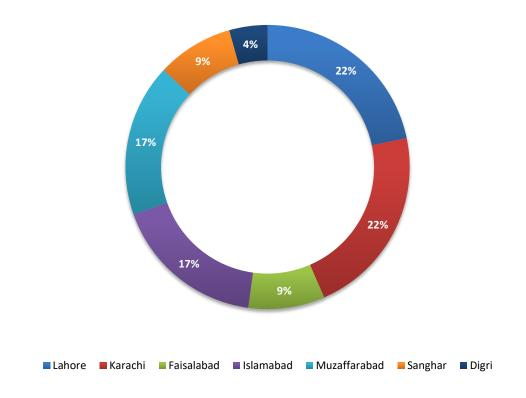
## City-wise Percentage of Quality of Service Complaints against Jazz During July 2023



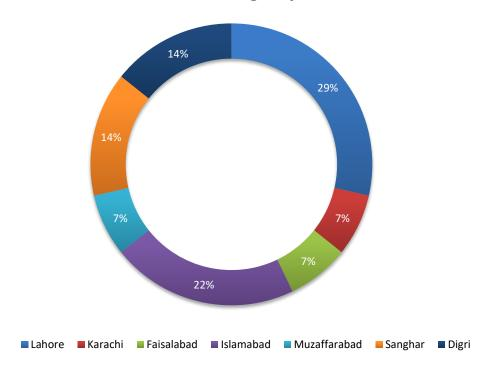
## City-wise Percentage of Quality of Service Complaints against Telenor During July 2023



## City-wise Percentage of Quality of Service Complaints against Zong During July 2023

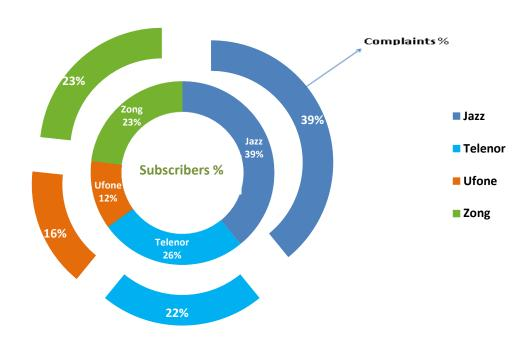


## City-wise Percentage of Quality of Service Complaints against Ufone During July 2023

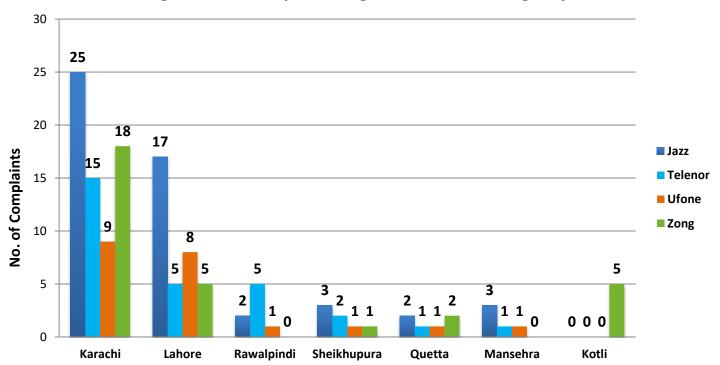


## Operator-wise and City-wise Percentage of Non Provision of Service in an Area / Coverage Issues during July 2023

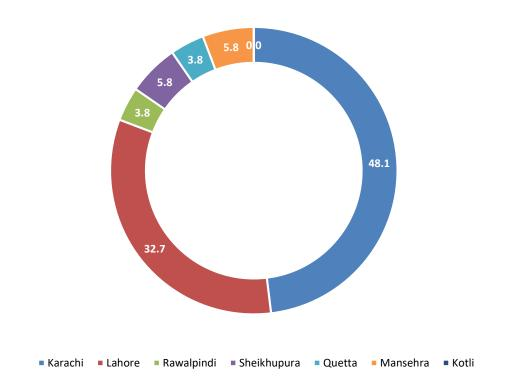
# Operator-wise Percentage from Total Received Complaints and Subscribers of Non Provision of Service in an Area / Coverage Issues Complaints during July 2023



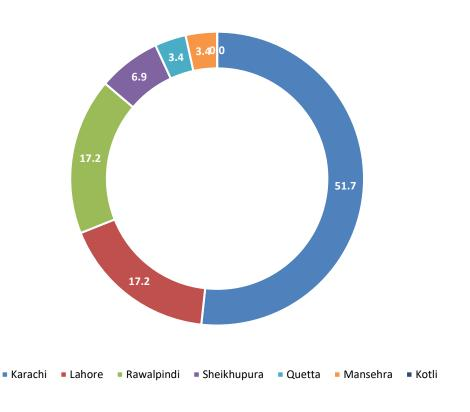
## City-wise Complaints of Non Provision of Service in an Area / Coverage Issues Complaints against CMOs during July 2023



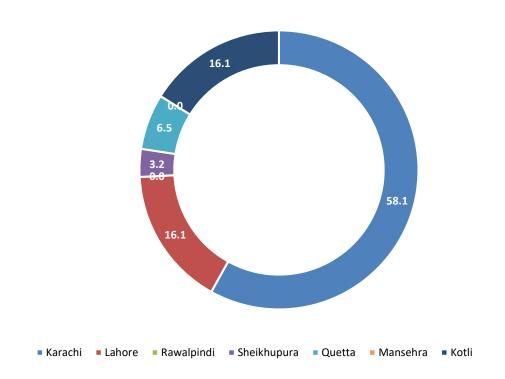
#### City-wise Percentage of of Non Provision of Service in an Area / Coverage IssuesComplaints against Jazz During July 2023



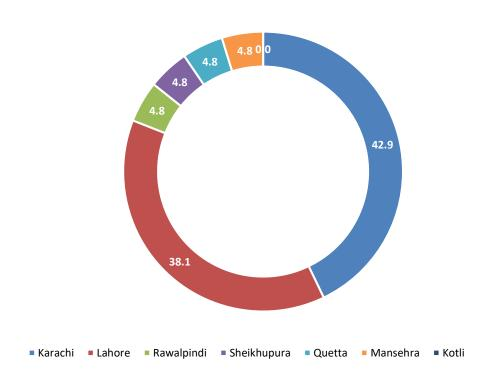
#### City-wise Percentage of of Non Provision of Service in an Area / Coverage IssuesComplaints against Telenor During July 2023



#### City-wise Percentage of of Non Provision of Service in an Area / Coverage IssuesComplaints against Zong During July 2023

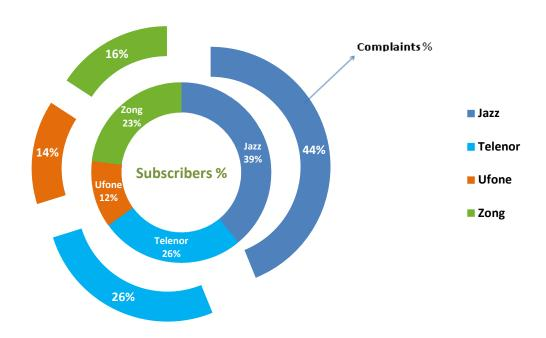


#### City-wise Percentage of of Non Provision of Service in an Area / Coverage IssuesComplaints against Ufone During July 2023

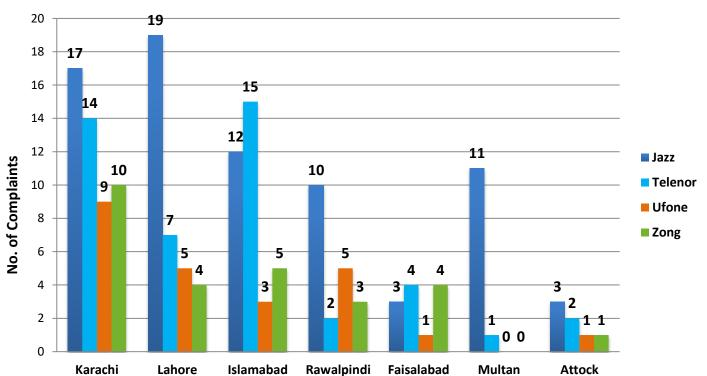


## Operator-wise and City-wise Percentage of Billing Related (Overcharging/Tariff/etc.) Complaints during July 2023

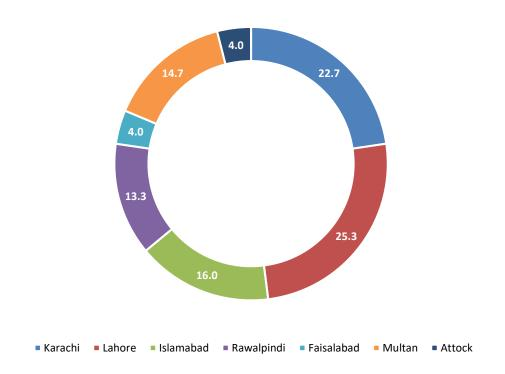
## Operator-wise Percentage from Total Subscriber of Billing Related Complaints During July 2023



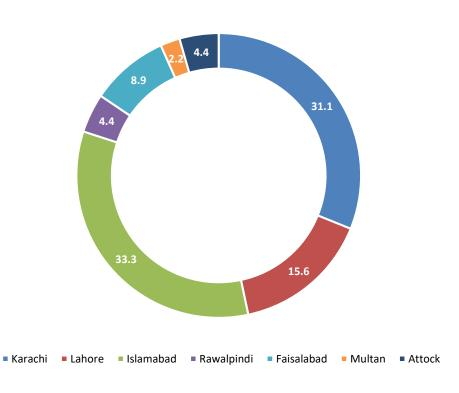
## City-wise Complaints of Billing Related (Overcharging/ Tariff/ etc.) Complaints against CMOs during July 2023



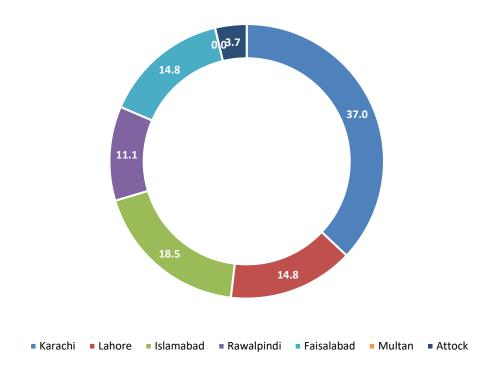
#### City-wise Percentage of of Billing Related Complaints against Jazz During July 2023



#### City-wise Percentage of of Billing Related Complaints against Telenor During July 2023



#### City-wise Percentage of of Billing Related Complaints against Zong During July 2023



#### City-wise Percentage of of Billing Related Complaints against Ufone During July 2023

