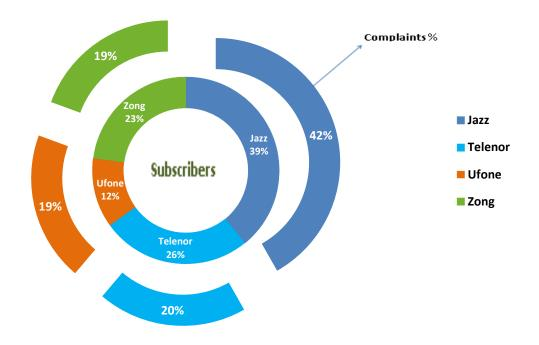
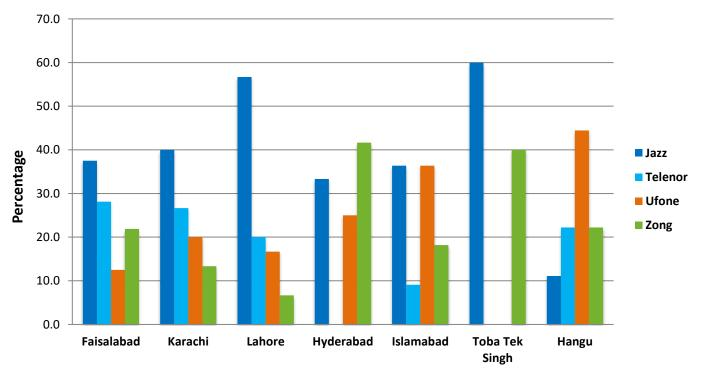
Operator-wise and City-wise Percentage of Quality of Service Complaints during July 2022

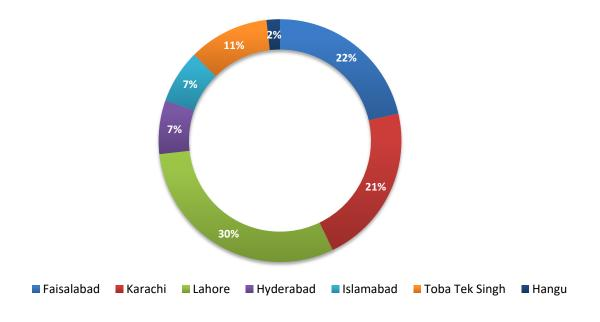
Operator-wise Percentage from Total Subscriber of Quality of Service Complaints During July 2022



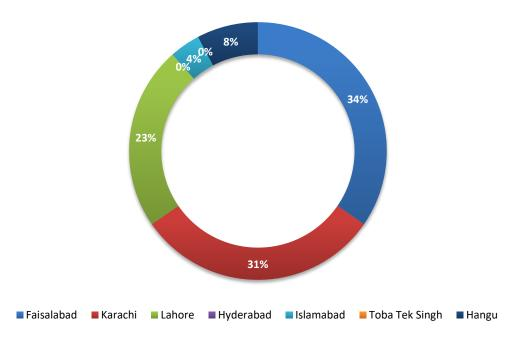
City-wise Percentage of Quality of Service Complaints against CMOs During July 2022

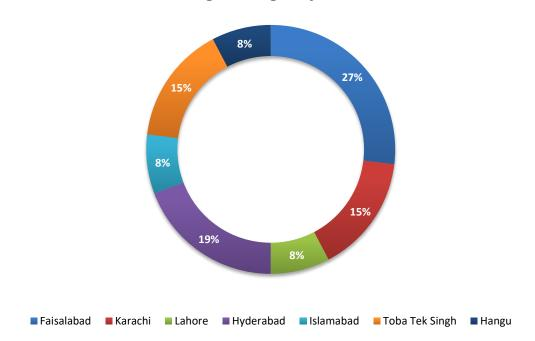


City-wise Percentage of Quality of Service Complaints against Jazz During July 2022



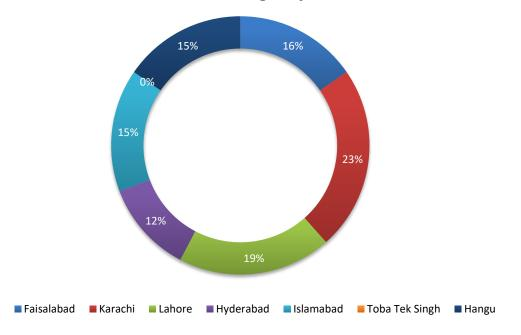
City-wise Percentage of Quality of Service Complaints against Telenor During July 2022





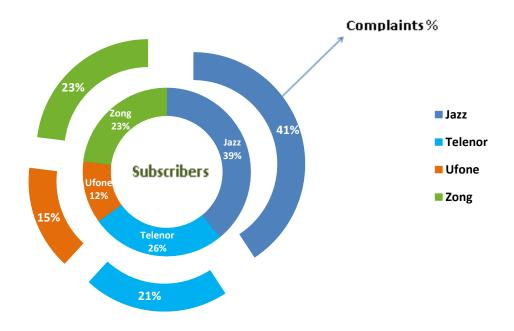
City-wise Percentage of Quality of Service Complaints against Zong During July 2022

City-wise Percentage of Quality of Service Complaints against Ufone During July 2022

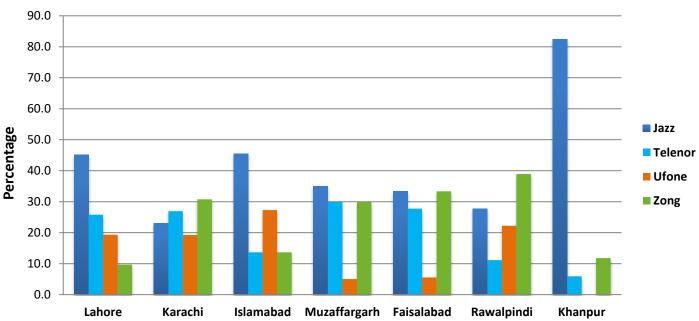


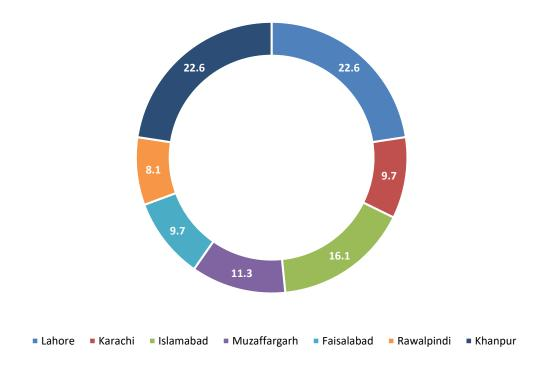
Operator-wise and City-wise Percentage of Non Provision of Service in an Area / Coverage Issues during July 2022

Operator-wise Percentage from Total Received Complaints and Subscribers of Non Provision of Service in an Area / Coverage Issues Complaints during July 2022



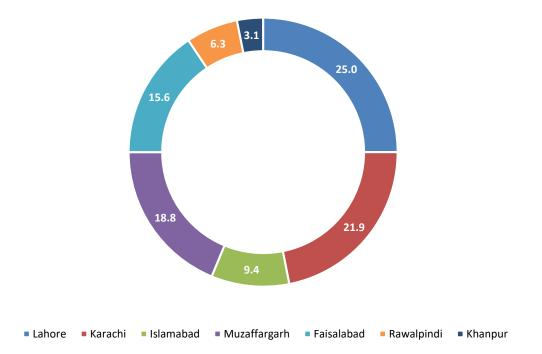


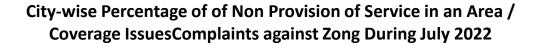


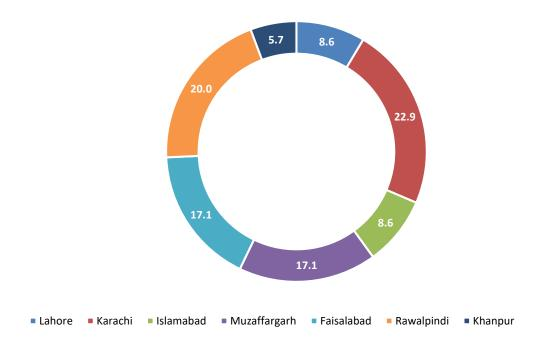


City-wise Percentage of of Non Provision of Service in an Area / Coverage IssuesComplaints against Jazz During July 2022

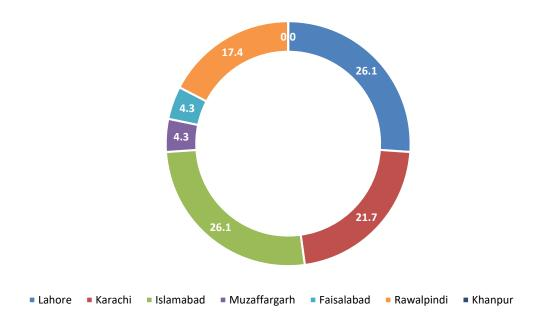
City-wise Percentage of of Non Provision of Service in an Area / Coverage IssuesComplaints against Telenor During July 2022





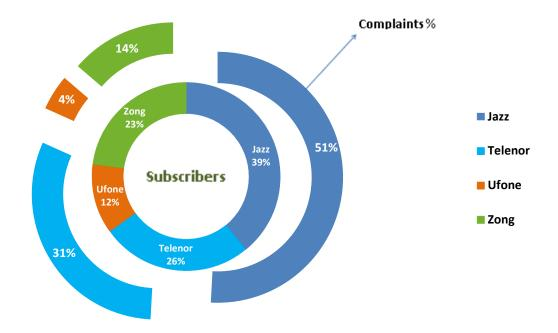


City-wise Percentage of of Non Provision of Service in an Area / Coverage IssuesComplaints against Ufone During July 2022

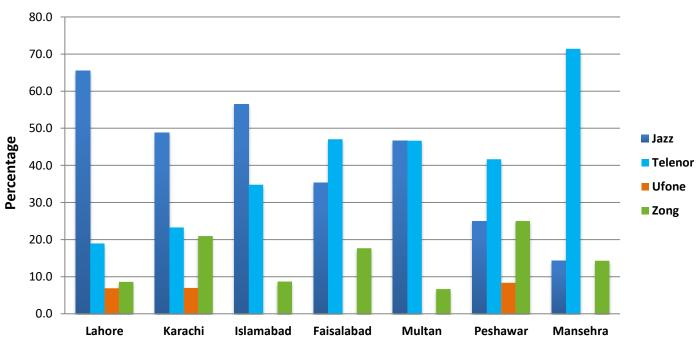


Operator-wise and City-wise Percentage of Billing Related (Overcharging/Tariff/etc.) Complaints during July 2022

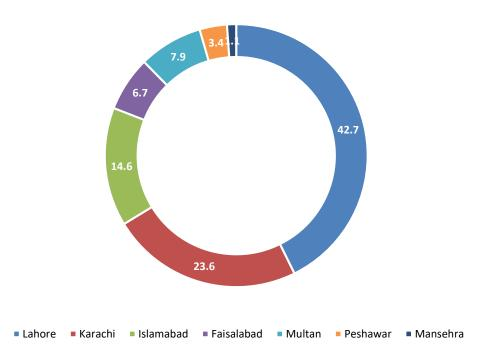
Operator-wise Percentage from Total Subscriber of Billing Related Complaints During July 2022



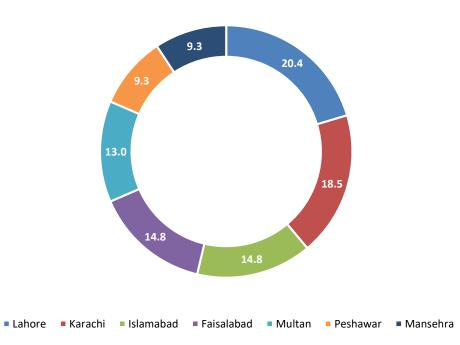
City-wise Percentage of Billing Related (Overcharging/ Tariff/ etc.) Complaints against CMOs during July 2022



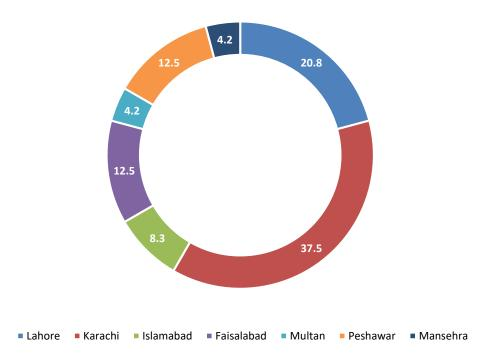
City-wise Percentage of of Billing Related Complaints against Jazz During July 2022



City-wise Percentage of of Billing Related Complaints against Telenor During July 2022



City-wise Percentage of of Billing Related Complaints against Zong During July 2022



City-wise Percentage of of Billing Related Complaints against Ufone During July 2022

