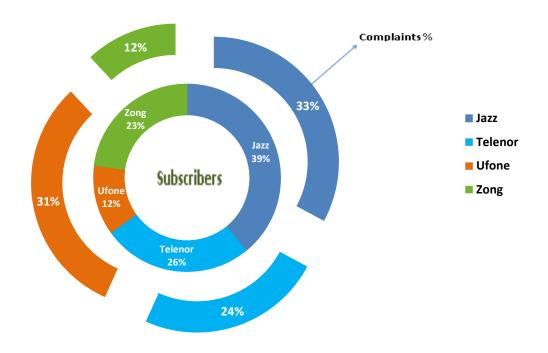
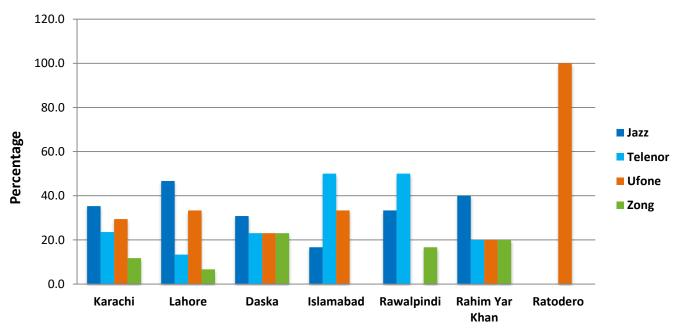
Operator-wise and City-wise Percentage of Quality of Service Complaints during January 2023

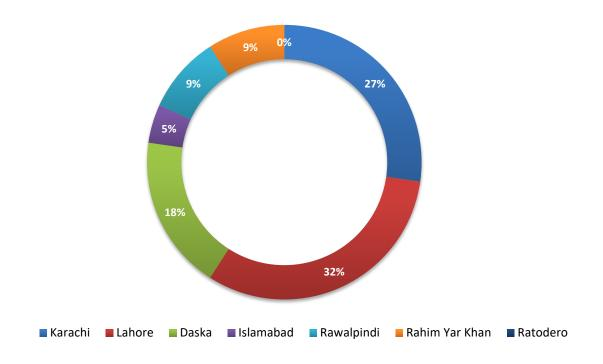
Operator-wise Percentage from Total Subscriber of Quality of Service Complaints During January 2023



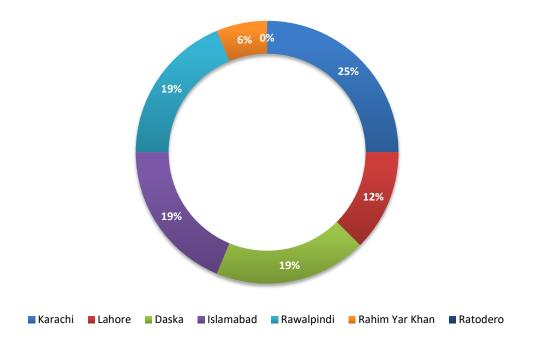
City-wise Percentage of Quality of Service Complaints against CMOs During January 2023

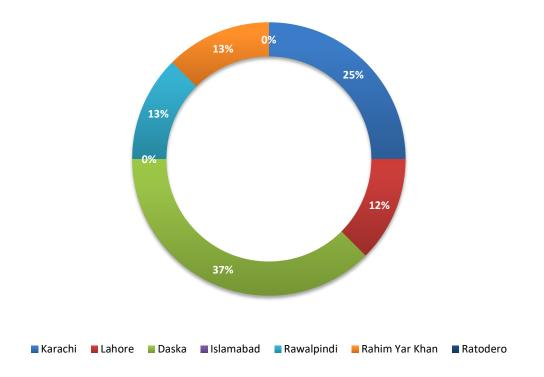


City-wise Percentage of Quality of Service Complaints against Jazz During January 2023



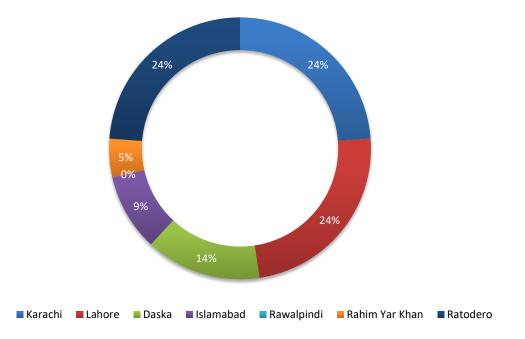
City-wise Percentage of Quality of Service Complaints against Telenor During January 2023





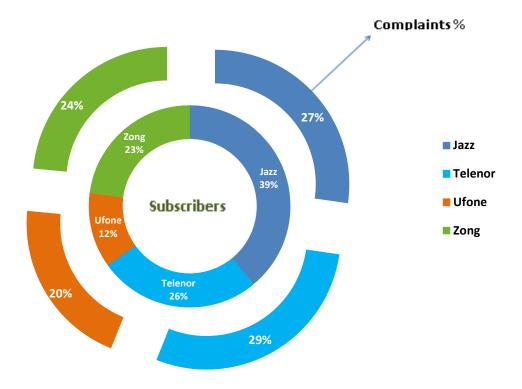
City-wise Percentage of Quality of Service Complaints against Zong During January 2023

City-wise Percentage of Quality of Service Complaints against Ufone During January 2023

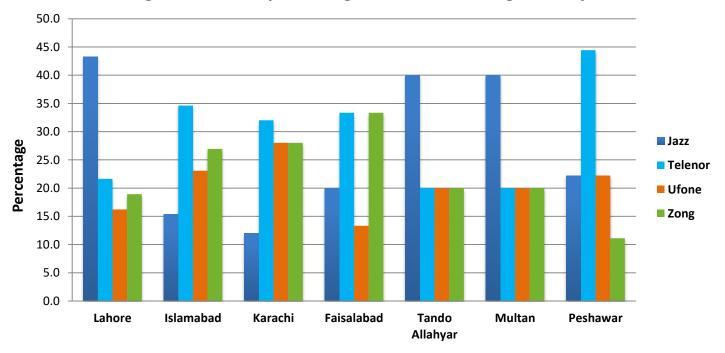


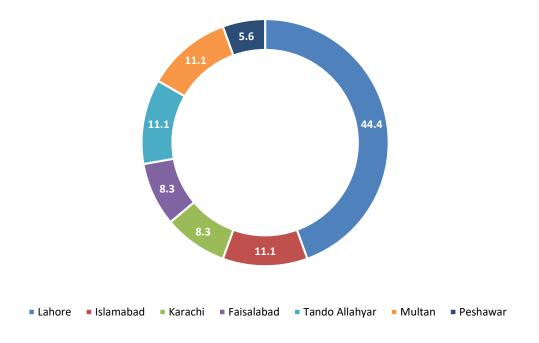
Operator-wise and City-wise Percentage of Non Provision of Service in an Area / Coverage Issues during January 2023

Operator-wise Percentage from Total Received Complaints and Subscribers of Non Provision of Service in an Area / Coverage Issues Complaints during January 2023



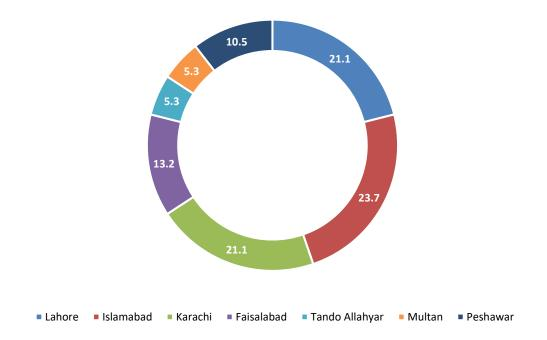
City-wise Percentage of Non Provision of Service in an Area / Coverage Issues Complaints against CMOs during January 2023



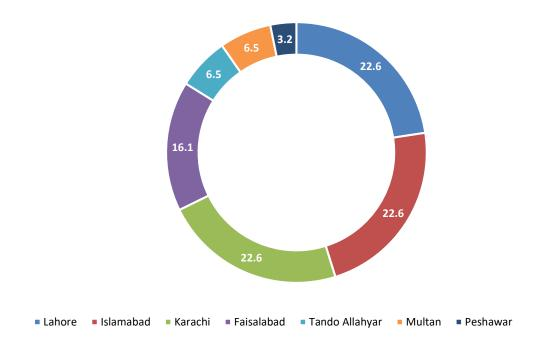


City-wise Percentage of of Non Provision of Service in an Area / Coverage IssuesComplaints against Jazz During January 2023

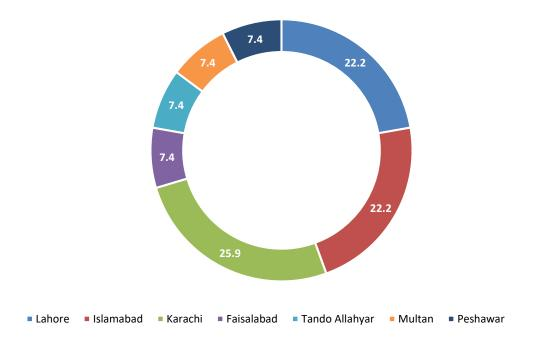
City-wise Percentage of of Non Provision of Service in an Area / Coverage IssuesComplaints against Telenor During January 2023





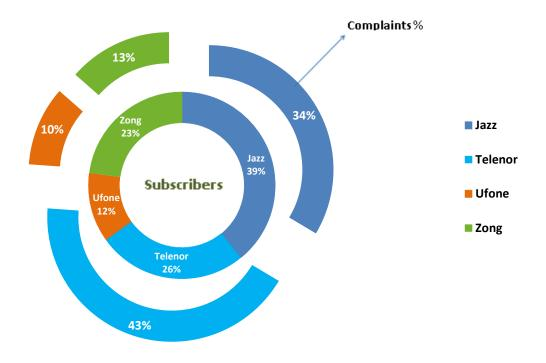


City-wise Percentage of of Non Provision of Service in an Area / Coverage IssuesComplaints against Ufone During January 2023

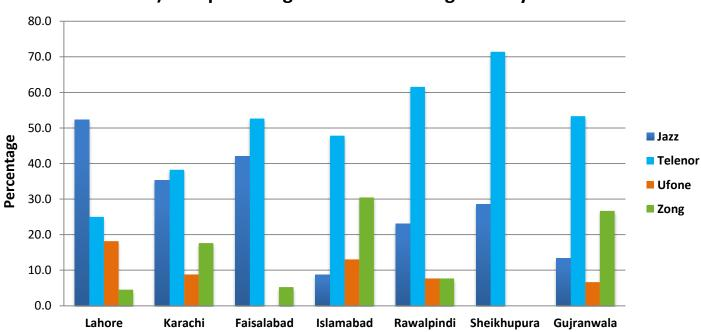


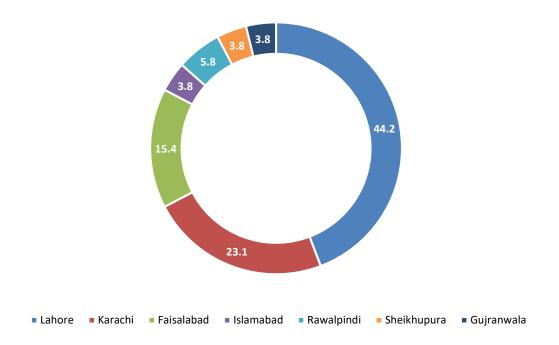
Operator-wise and City-wise Percentage of Billing Related (Overcharging/Tariff/etc.) Complaints during January 2023

Operator-wise Percentage from Total Subscriber of Billing Related Complaints During January 2023



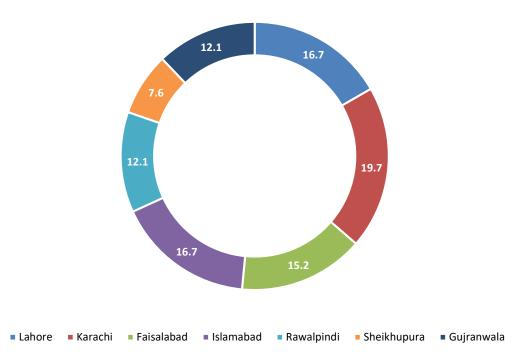


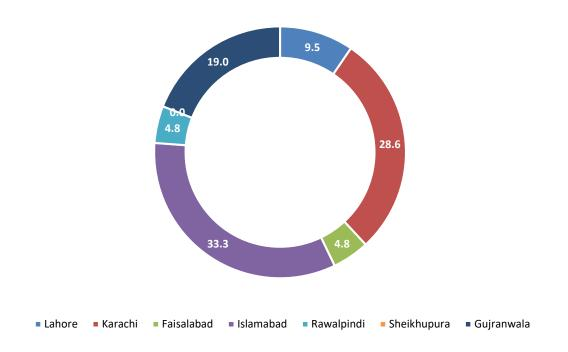




City-wise Percentage of of Billing Related Complaints against Jazz During January 2023

City-wise Percentage of of Billing Related Complaints against Telenor During January 2023





City-wise Percentage of of Billing Related Complaints against Zong During January 2023

City-wise Percentage of of Billing Related Complaints against Ufone During January 2023

