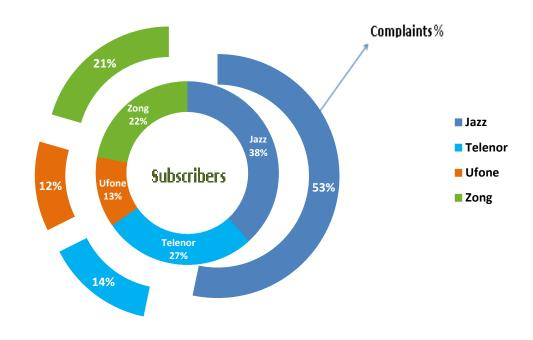
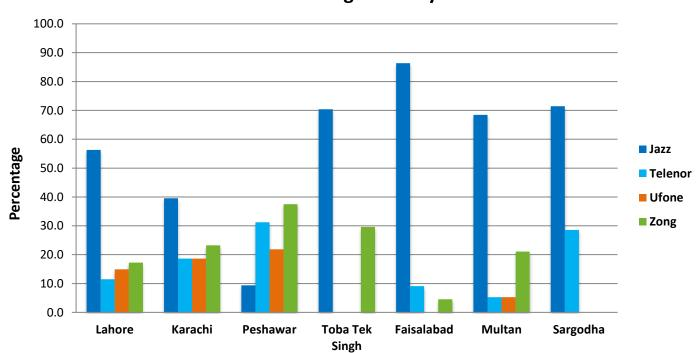
#### Operator-wise and City-wise Percentage of Quality of Service Complaints during February 2022

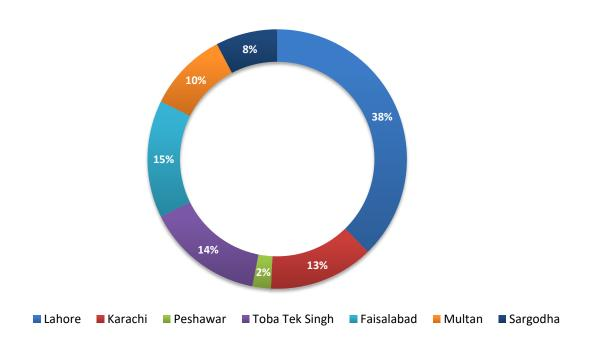
#### Operator-wise Percentage from Total Subscriber of Quality of Service Complaints During February 2022



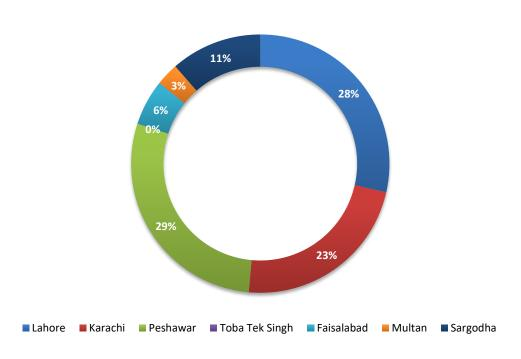
# City-wise Percentage of Quality of Service Complaints against CMOs During February 2022



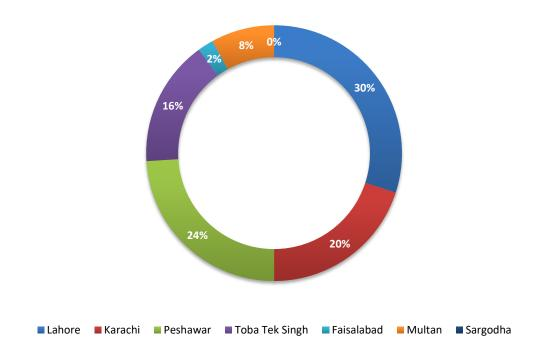
#### City-wise Percentage of Quality of Service Complaints against Jazz During February 2022



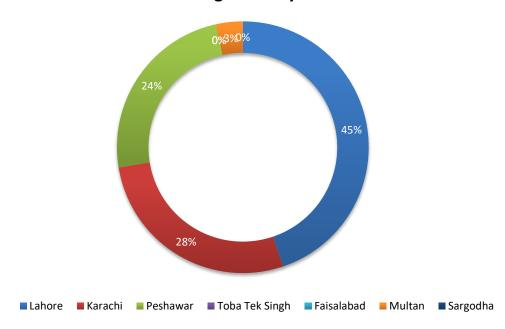
#### City-wise Percentage of Quality of Service Complaints against Telenor During February 2022



#### City-wise Percentage of Quality of Service Complaints against Zong During February 2022

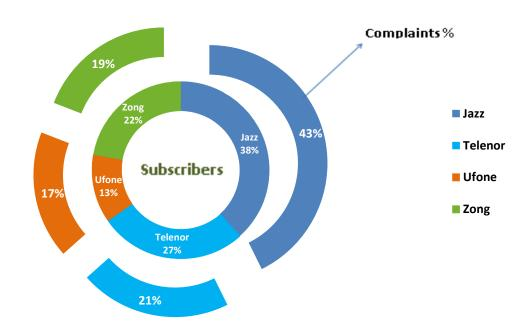


#### City-wise Percentage of Quality of Service Complaints against Ufone During February 2022

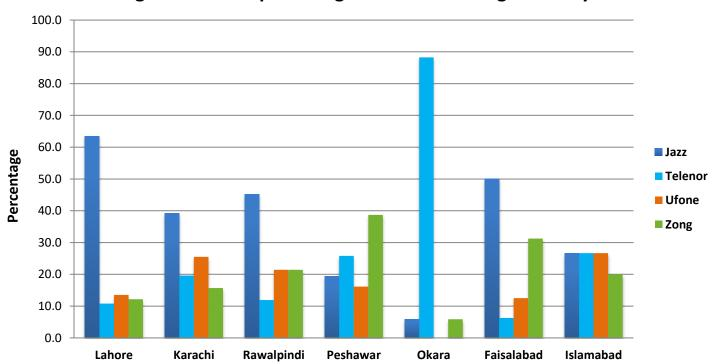


# Operator-wise and City-wise Percentage of Non Provision of Service in an Area / Coverage Issues during February 2022

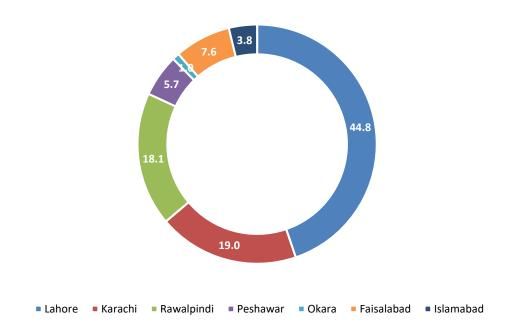
# Operator-wise Percentage from Total Received Complaints and Subscribers of Non Provision of Service in an Area / Coverage Issues Complaints during February 2022



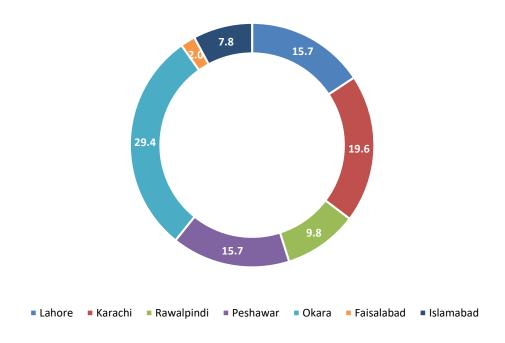
# City-wise Percentage of Non Provision of Service in an Area / Coverage Issues Complaints against CMOs during February 2022



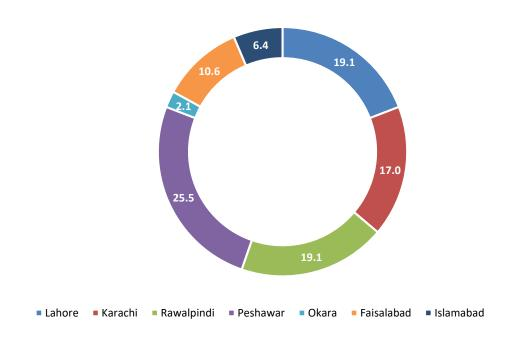
#### City-wise Percentage of of Non Provision of Service in an Area / Coverage IssuesComplaints against Jazz During February 2022



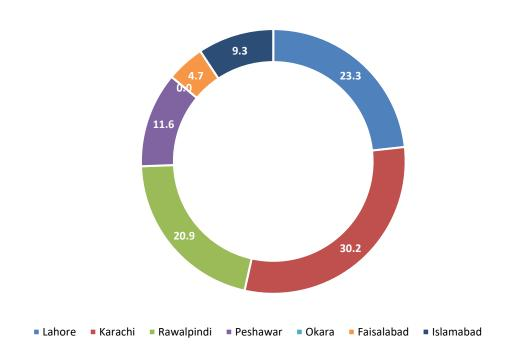
#### City-wise Percentage of of Non Provision of Service in an Area / Coverage IssuesComplaints against Telenor During February 2022



## City-wise Percentage of of Non Provision of Service in an Area / Coverage IssuesComplaints against Zong During February 2022

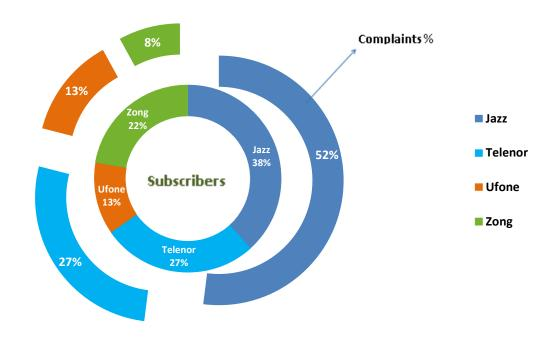


## City-wise Percentage of of Non Provision of Service in an Area / Coverage IssuesComplaints against Ufone During February 2022

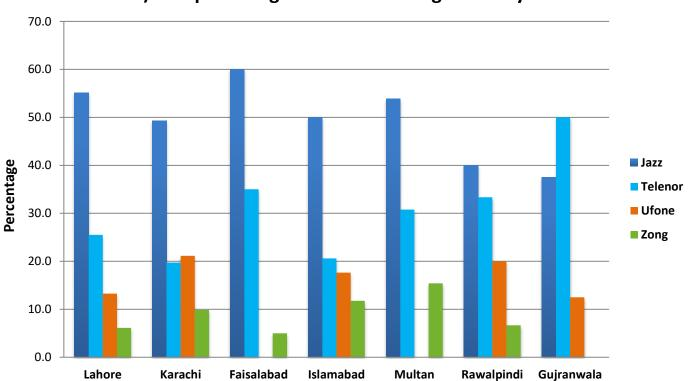


# Operator-wise and City-wise Percentage of Billing Related (Overcharging/Tariff/etc.) Complaints during February 2022

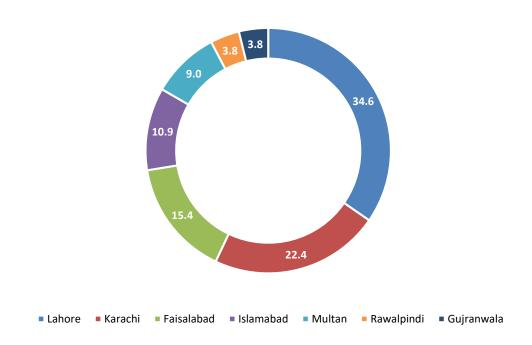
## Operator-wise Percentage from Total Subscriber of Billing Related Complaints During February 2022



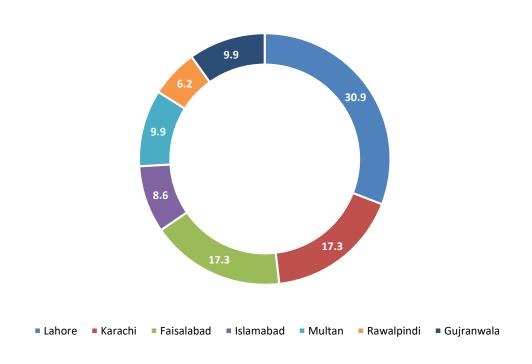
# City-wise Percentage of Billing Related (Overcharging/ Tariff/ etc.) Complaints against CMOs during February 2022



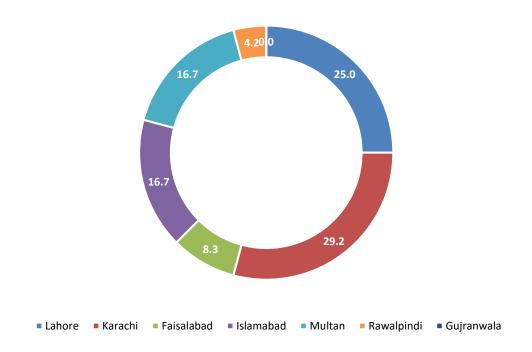
## City-wise Percentage of of Billing Related Complaints against Jazz During February 2022



#### City-wise Percentage of of Billing Related Complaints against Telenor During February 2022



## City-wise Percentage of of Billing Related Complaints against Zong During February 2022



#### City-wise Percentage of of Billing Related Complaints against Ufone During February 2022

