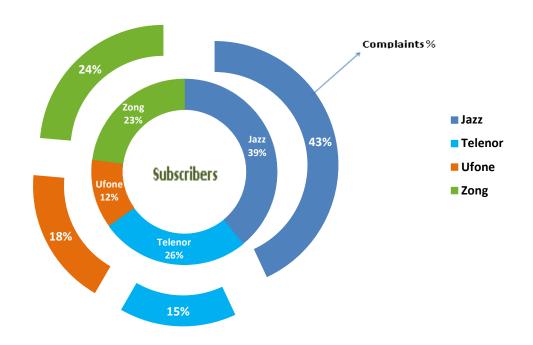
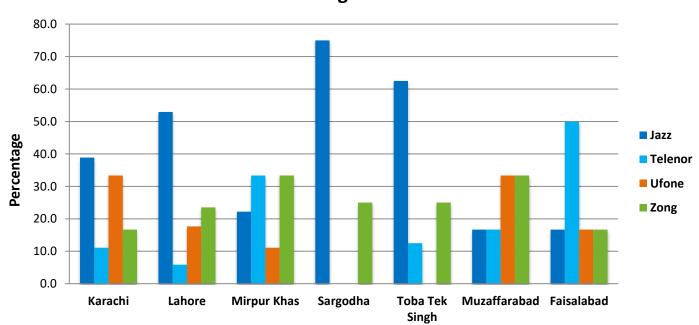
Operator-wise and City-wise Percentage of Quality of Service Complaints during December 2022

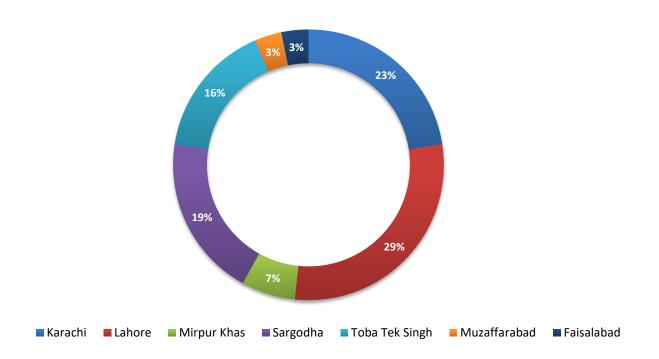
Operator-wise Percentage from Total Subscriber of Quality of Service Complaints During December 2022



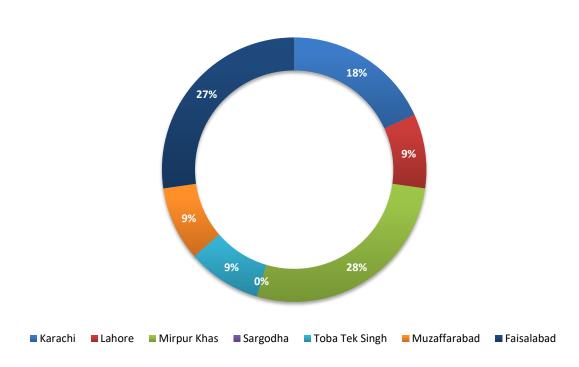
City-wise Percentage of Quality of Service Complaints against CMOs During December 2022



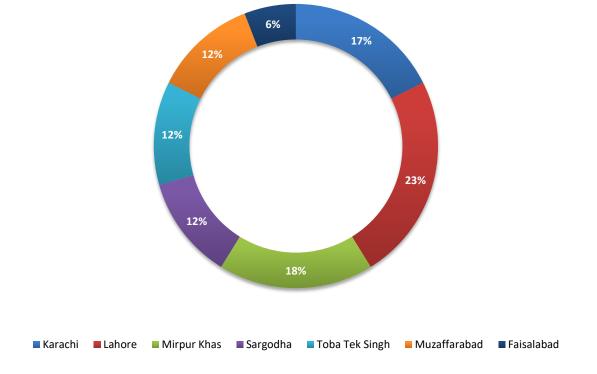
City-wise Percentage of Quality of Service Complaints against Jazz During December 2022



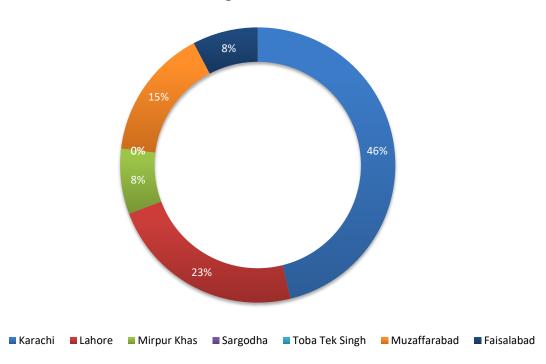
City-wise Percentage of Quality of Service Complaints against Telenor During December 2022



City-wise Percentage of Quality of Service Complaints against Zong During December 2022

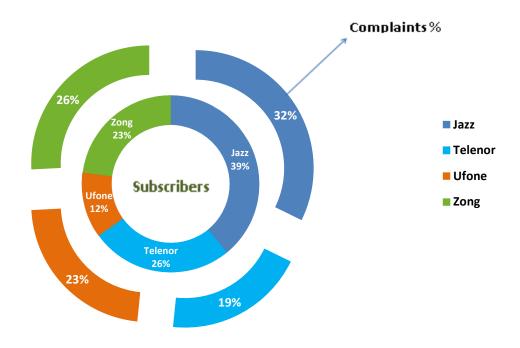


City-wise Percentage of Quality of Service Complaints against Ufone During December 2022

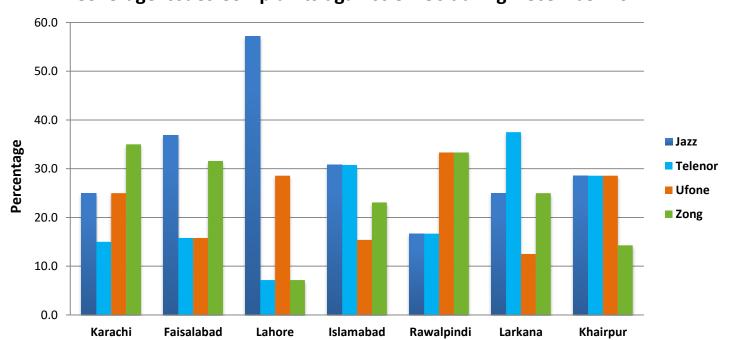


Operator-wise and City-wise Percentage of Non Provision of Service in an Area / Coverage Issues during December 2022

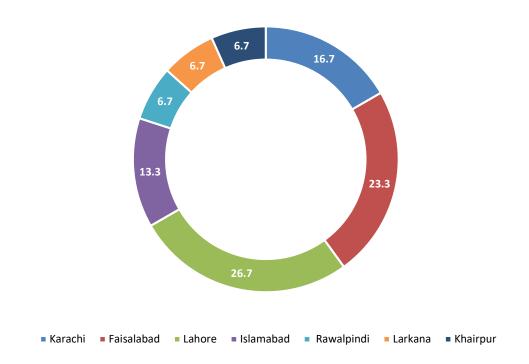
Operator-wise Percentage from Total Received Complaints and Subscribers of Non Provision of Service in an Area/Coverage Issues Complaints during December 2022



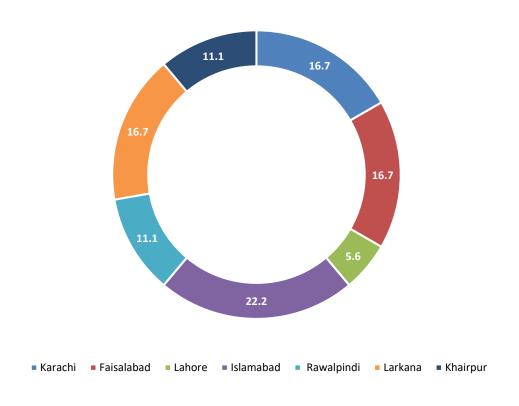
City-wise Percentage of Non Provision of Service in an Area / Coverage Issues Complaints against CMOs during December 2022



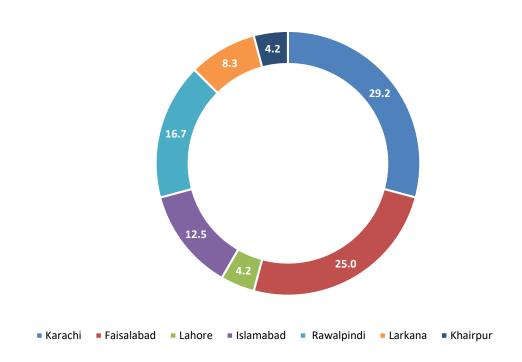
City-wise Percentage of of Non Provision of Service in an Area / Coverage IssuesComplaints against Jazz During December 2022



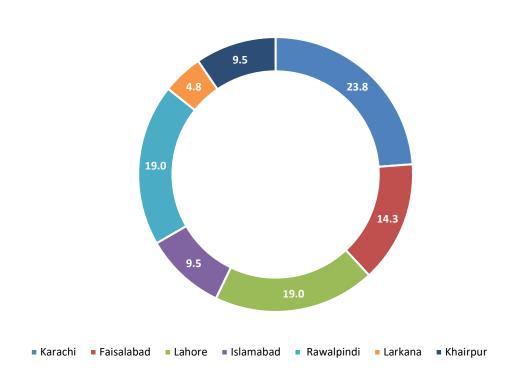
City-wise Percentage of of Non Provision of Service in an Area / Coverage IssuesComplaints against Telenor During December 2022



City-wise Percentage of of Non Provision of Service in an Area / Coverage IssuesComplaints against Zong During December 2022

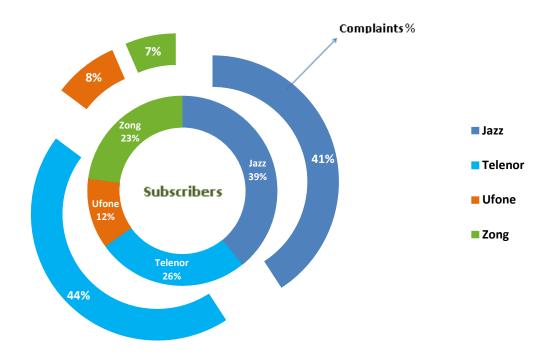


City-wise Percentage of of Non Provision of Service in an Area / Coverage IssuesComplaints against Ufone During December 2022

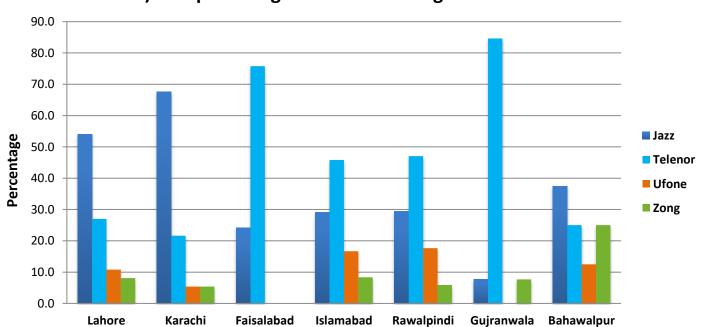


Operator-wise and City-wise Percentage of Billing Related (Overcharging/Tariff/etc.) Complaints during December 2022

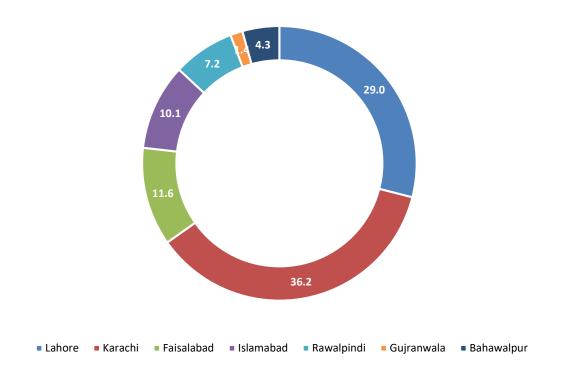
Operator-wise Percentage from Total Subscriber of Billing Related Complaints During December 2022



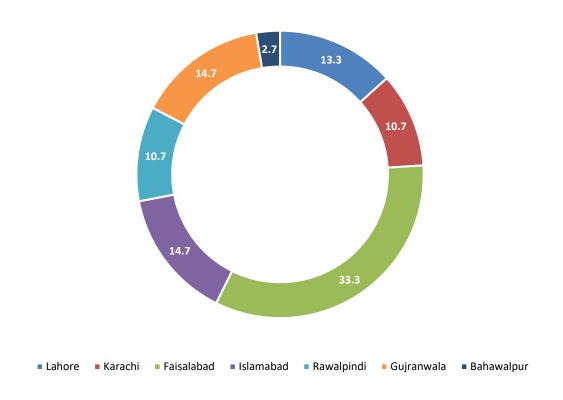
City-wise Percentage of Billing Related (Overcharging/ Tariff/ etc.) Complaints against CMOs during December 2022



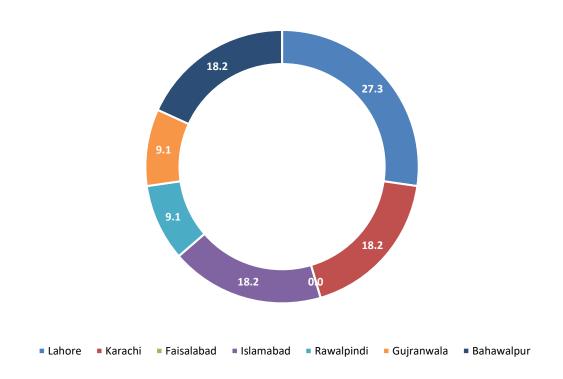
City-wise Percentage of of Billing Related Complaints against Jazz During December 2022



City-wise Percentage of of Billing Related Complaints against Telenor During December 2022



City-wise Percentage of of Billing Related Complaints against Zong During December 2022



City-wise Percentage of of Billing Related Complaints against Ufone During December 2022

