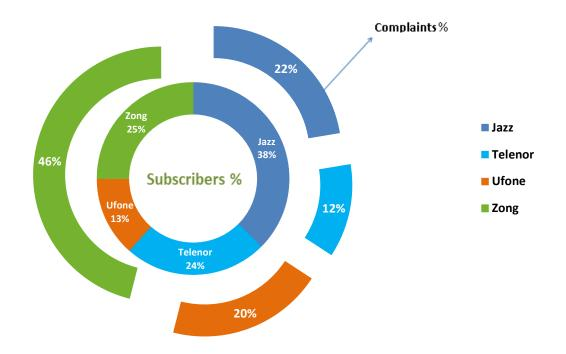
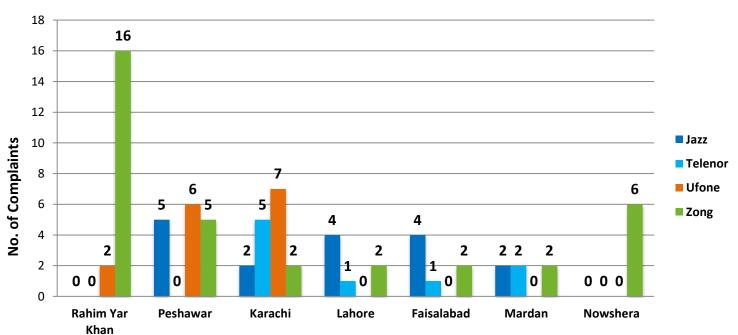
Operator-wise and City-wise Percentage of Quality of Service Complaints during April 2024

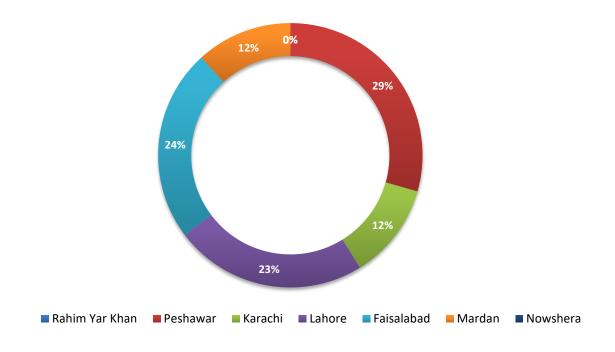
Operator-wise Percentage from Total Subscriber of Quality of Service Complaints During April 2024



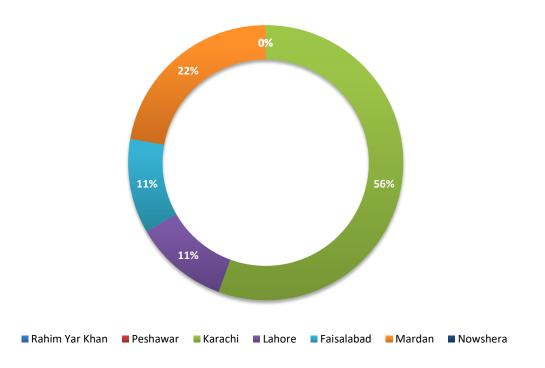
City-wise Complaints of Quality of Service Complaints against CMOs During April 2024



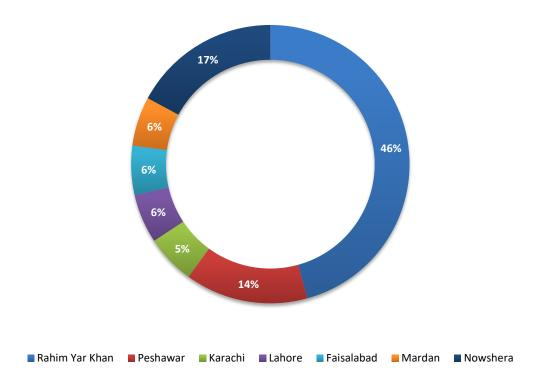
City-wise Percentage of Quality of Service Complaints against Jazz During April 2024



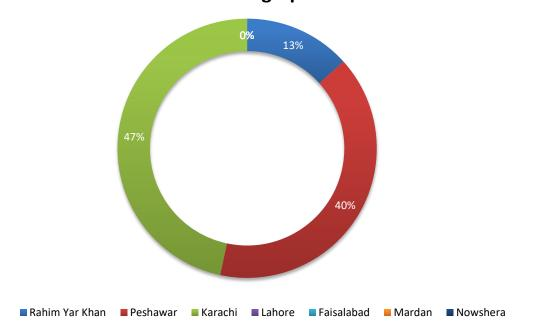
City-wise Percentage of Quality of Service Complaints against Telenor During April 2024



City-wise Percentage of Quality of Service Complaints against Zong During April 2024

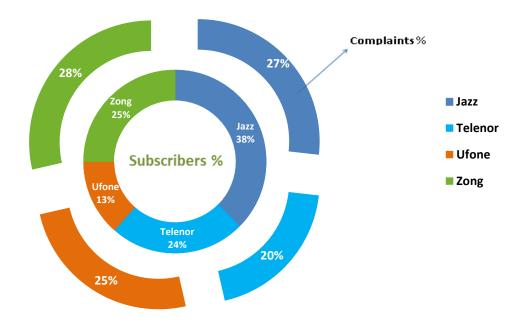


City-wise Percentage of Quality of Service Complaints against Ufone During April 2024

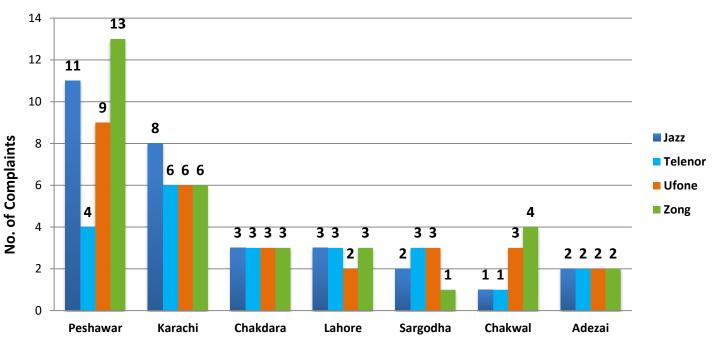


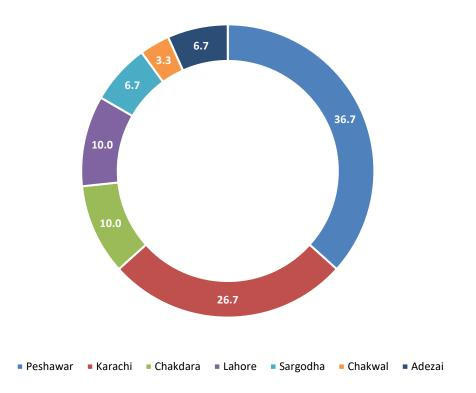
Operator-wise and City-wise Percentage of Non Provision of Service in an Area / Coverage Issues during April 2024

Operator-wise Percentage from Total Received Complaints and Subscribers of Non Provision of Service in an Area / Coverage Issues Complaints during April 2024



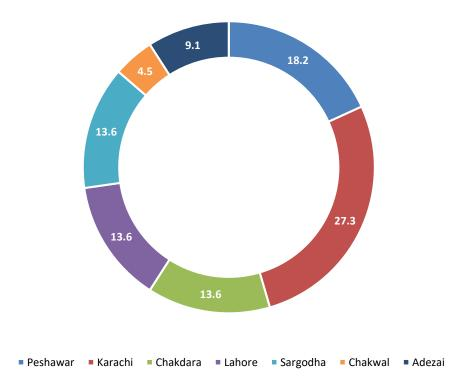
City-wise Complaints of Non Provision of Service in an Area / Coverage Issues Complaints against CMOs during April 2024



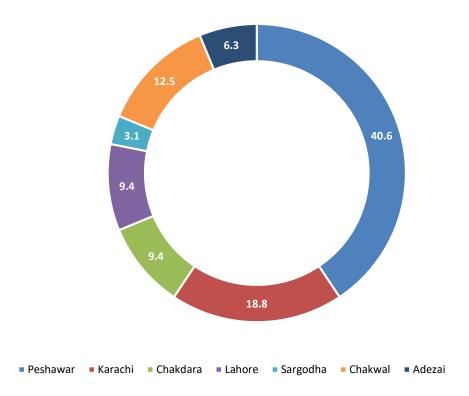


City-wise Percentage of of Non Provision of Service in an Area / Coverage IssuesComplaints against Jazz During April 2024

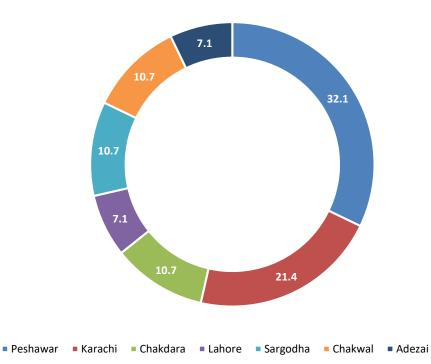
City-wise Percentage of of Non Provision of Service in an Area / Coverage IssuesComplaints against Telenor During April 2024



City-wise Percentage of of Non Provision of Service in an Area / Coverage IssuesComplaints against Zong During April 2024

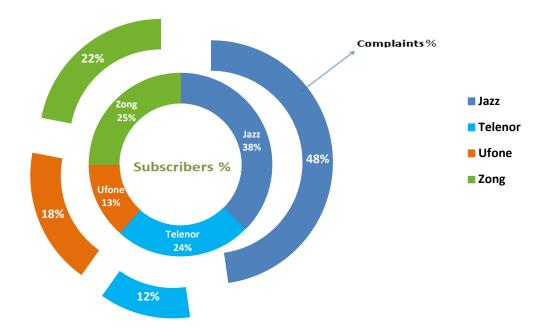


City-wise Percentage of of Non Provision of Service in an Area / Coverage IssuesComplaints against Ufone During April 2024

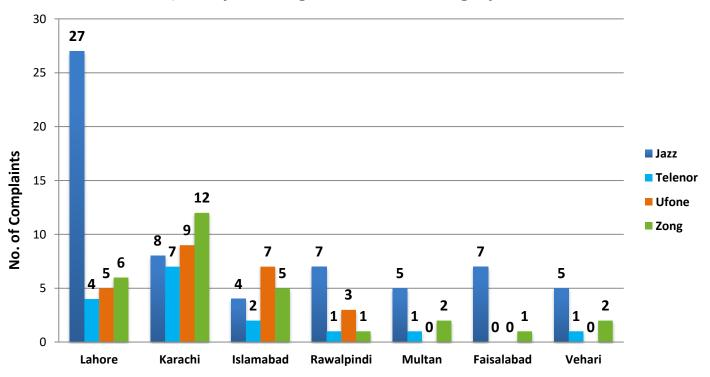


Operator-wise and City-wise Percentage of Billing Related (Overcharging/Tariff/etc.) Complaints during April 2024

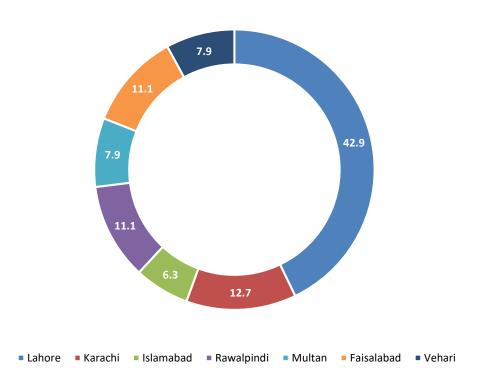
Operator-wise Percentage from Total Subscriber of Billing Related Complaints During April 2024



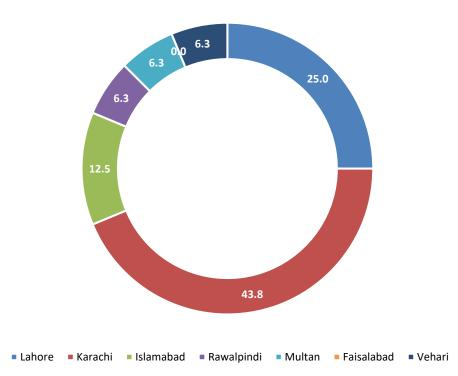
City-wise Complaints of Billing Related (Overcharging/ Tariff/ etc.) Complaints against CMOs during April 2024



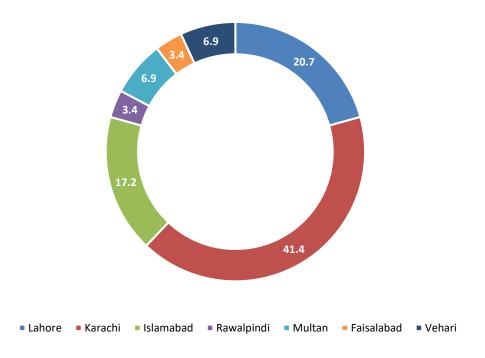
City-wise Percentage of of Billing Related Complaints against Jazz During April 2024



City-wise Percentage of of Billing Related Complaints against Telenor During April 2024



City-wise Percentage of of Billing Related Complaints against Zong During April 2024



City-wise Percentage of of Billing Related Complaints against Ufone During April 2024

