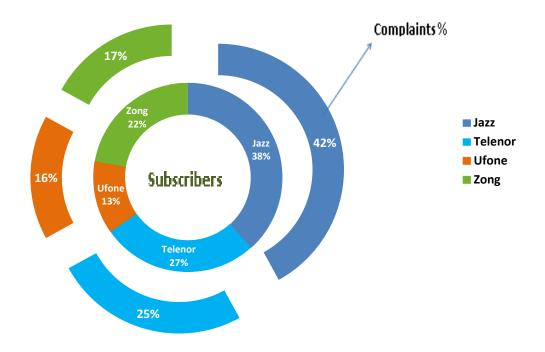
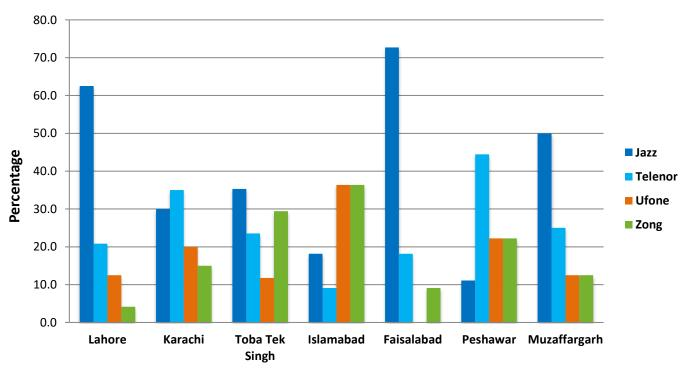
Operator-wise and City-wise Percentage of Quality of Service Complaints during April 2022

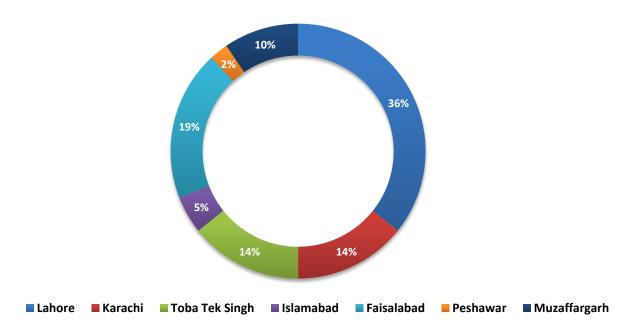
Operator-wise Percentage from Total Subscriber of Quality of Service Complaints during April 2022



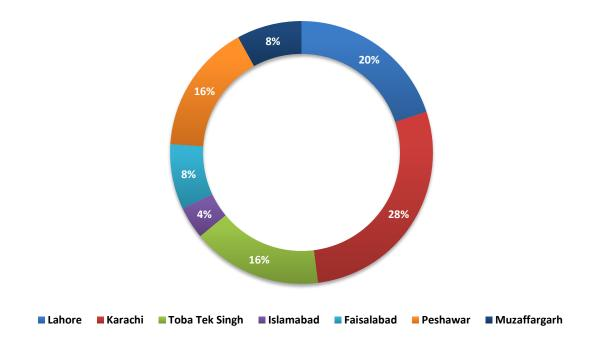
City-wise Percentage of Quality of Service Complaints against CMOs during April 2022



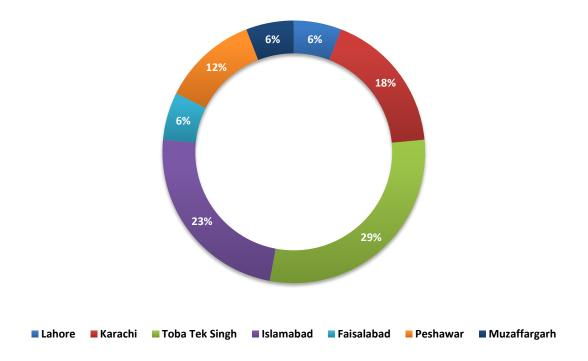




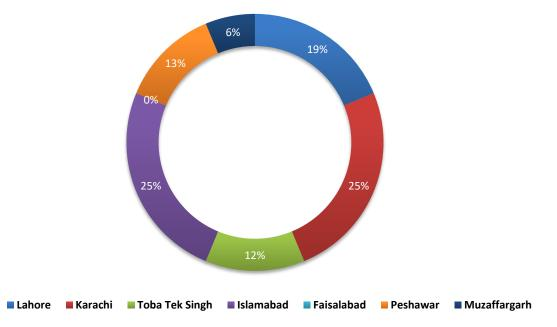
City-wise Percentage of Quality of Service Complaints against Telenor During April 2022



City-wise Percentage of Quality of Service Complaints against Zong During April 2022

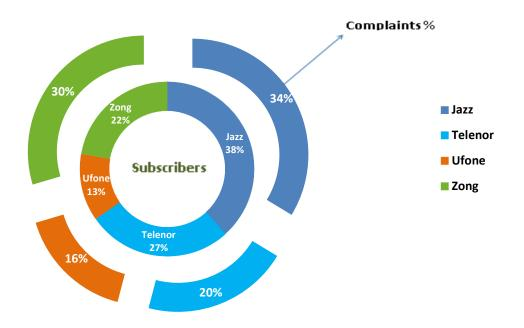


City-wise Percentage of Quality of Service Complaints against Ufone During April 2022

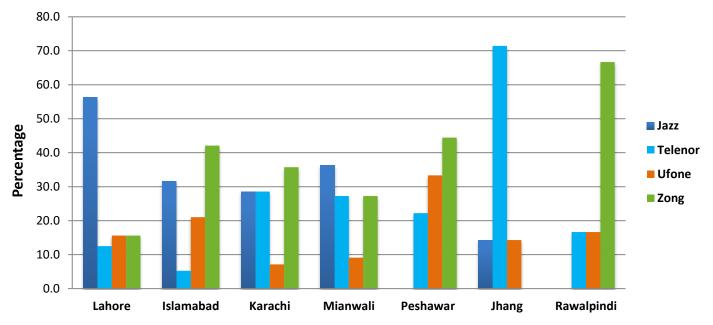


Operator-wise and City-wise Percentage of Non Provision of Service in an Area / Coverage Issues during April 2022

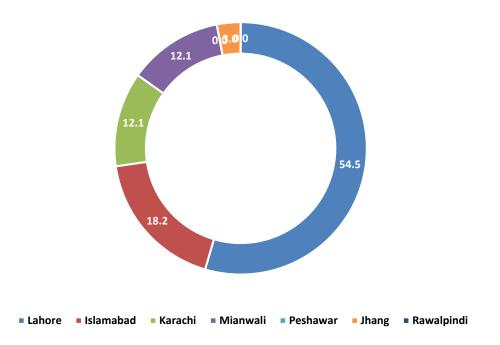
Operator-wise Percentage from Total Received Complaints and Subscribers of Non Provision of Service in an Area / Coverage Issues Complaints during April 2022



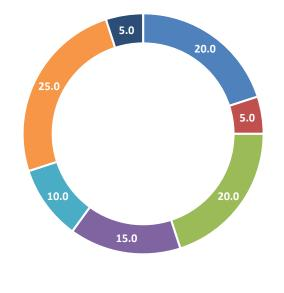
City-wise Percentage of Non Provision of Service in an Area / Coverage Issues Complaints against CMOs during April 2022



City-wise Percentage of of Non Provision of Service in an Area / Coverage IssuesComplaints against Jazz During April 2022

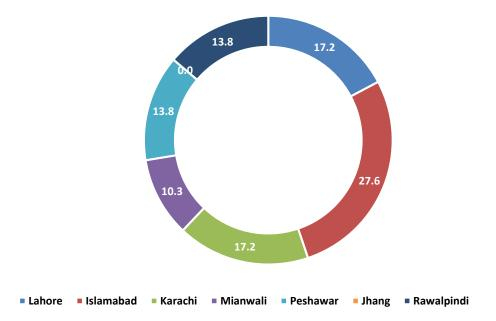


City-wise Percentage of of Non Provision of Service in an Area / Coverage IssuesComplaints against Telenor During April 2022

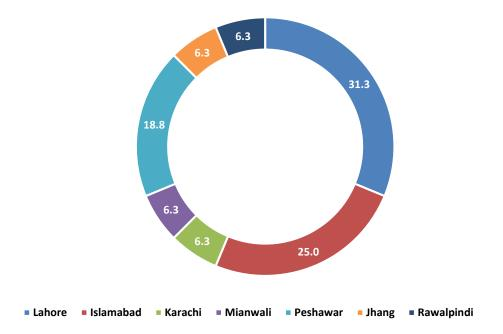


Lahore = Islamabad = Karachi = Mianwali = Peshawar = Jhang = Rawalpindi

City-wise Percentage of of Non Provision of Service in an Area / Coverage IssuesComplaints against Zong During April 2022

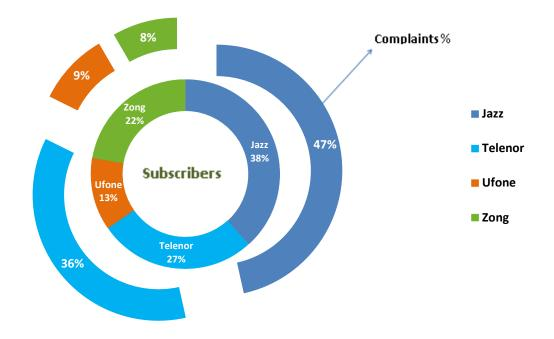


City-wise Percentage of of Non Provision of Service in an Area / Coverage IssuesComplaints against Ufone During April 2022

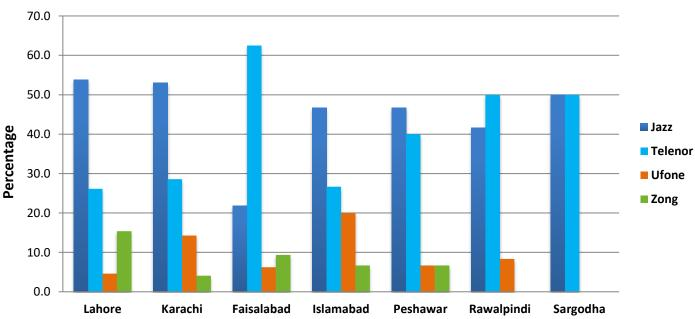


Operator-wise and City-wise Percentage of Billing Related (Overcharging/Tariff/etc.) Complaints during April 2022

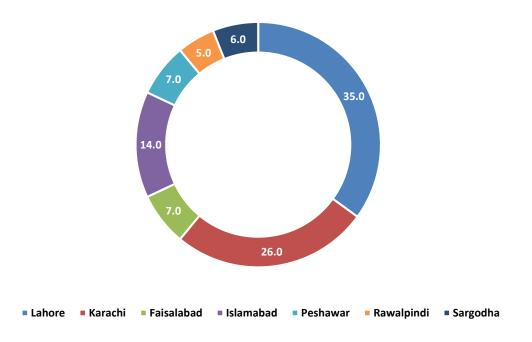
Operator-wise Percentage from Total Subscriber of Billing Related Complaints during April 2022



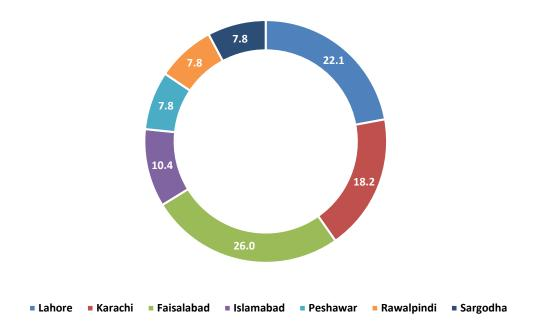




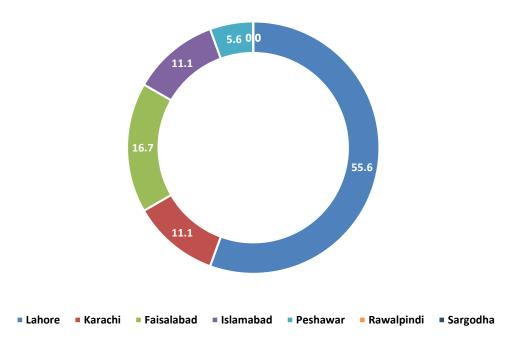
City-wise Percentage of of Billing Related Complaints against Jazz During April 2022



City-wise Percentage of of Billing Related Complaints against Telenor During April 2022



City-wise Percentage of of Billing Related Complaints against Zong During April 2022



City-wise Percentage of of Billing Related Complaints against Ufone During April 2022

